**EPA Certified Stationary** 



# 

## DEMAND RESPONSE READY

Standby Power Rating 50 kW, 63 kVA, 60 Hz

**Demand Response Rating** 50 kW, 63 kVA, 60 Hz

Prime Power Rating 45 kW, 56 kVA, 60 Hz





Image used for illustration purposes only

# **Codes and Standards**

Not all codes and standards apply to all configurations. Contact factory for details.



ICC-ES AC-156 (2012)

# **Powering Ahead**

Generac ensures superior quality by designing and manufacturing most of its generator components, such as alternators, enclosures, control systems and communications software. Generac also makes its own spark-ignited engines, and you'll find them on every Generac gaseous-fueled generator. We engineer and manufacture them from the block up - all at our facilities throughout Wisconsin. Applying natural gas and LP-fueled engines to generators requires advanced engineering expertise to ensure reliability, durability and necessary performance. By designing specifically for these dry, hotter-burning fuels, the engines last longer and require less maintenance. Building our own engines also means we control every step of the supply chain and delivery process, so you benefit from singlesource responsibility.

Plus, Generac Industrial Power's distribution network provides all parts and service so you don't have to deal with third-party suppliers. It all leads to a positive owner experience and higher confidence level. Generac spark-ignited engines give you more options in commercial and industrial generator applications as well as extended run time from utility-supplied natural gas.

**EPA Certified Stationary** 

# **STANDARD FEATURES**

#### **ENGINE SYSTEM**

- Oil Drain Extension
- Air Cleaner
- Fan Guard
- Stainless Steel Flexible Exhaust Connection
- Factory Filled Oil and Coolant
- Critical Silencer
- Oil Temperature Sender with Alarm
- Air Filter Restriction Indicator

#### **Fuel System**

- NPT Fuel Connection on Frame
- Primary and Secondary Fuel Shutoff

#### **Cooling System**

- Closed Coolant Recovery System
- UV/Ozone Resistant Hoses
- Factory-Installed Radiator
- 50/50 Ethylene Glycol Antifreeze
- Radiator Drain Extension

#### **Electrical System**

- Battery Charging Alternator
- Battery Cables
- Battery Tray
- Rubber-Booted Engine Electrical Connections
- Solenoid Activated Starter Motor

#### **ALTERNATOR SYSTEM**

- UL2200 GENprotect™
- Class H Insulation Material
- 2/3 Pitch
- Skewed Stator
- Brushless Excitation
- Sealed Bearing
- Full Load Capacity Alternator

## DEMAND RESPONSE READY

INDUSTRIAL

#### **GENERATOR SET**

GENERAC

- Internal Genset Vibration Isolation
- Separation of Circuits High/Low Voltage
- Separation of Circuits Multiple Breakers
- Wrapped Exhaust Piping
- Standard Factory Testing
- 2 Year Limited Warranty (Standby and Demand Response Rated Units)
- 1 Year Limited Warranty (Prime Rated Units)

#### **ENCLOSURE (If Selected)**

- Rust-Proof Fasteners with Nylon Washers to Protect Finish
- High Performance Sound-Absorbing Material (Sound Attenuated Enclosures)
- Gasketed Doors
- Upward Facing Discharge Hoods (Radiator and Exhaust)
- Stainless Steel Lift Off Door Hinges
- Stainless Steel Lockable Handles
- RhinoCoat<sup>™</sup> Textured Polyester Powder Coat Paint

#### **CONTROL SYSTEM**



#### Power Zone<sup>®</sup> Pro Controller

- NFPA 110 Level 1 Compliant
- Engine Protective Functions
- Alternator Protective Functions
- Digital Engine Governor Control
- Digital Voltage Regulator
- Multiple Programmable Inputs and Outputs
- Remote Display Capability

- Remote Communication via Modbus<sup>®</sup> RTU, Modbus TCP/IP, and Ethernet 10/100
- Alarm and Event Logging with Real Time Stamping
- Expandable Analog and Digital Inputs and Outputs
- Remote Wireless Software Update Capable
- Wi-Fi<sup>®</sup>, Bluetooth<sup>®</sup>, BMS, and Remote Telemetry
- Built-In Programmable Logic Eliminates the Need for External Controllers Under Most Conditions
- Programmable I/O Channel Properties
- Built-In Diagnostics

#### **Alarms and Warnings**

- High/Low Oil Pressure
- High/Low Coolant Level
- High/Low Coolant Temperature
- Sender/Sensor Failure
- High/Low Oil Temperature
- Over Total kW
- Over/Under Speed
- Over/Under Voltage
- Over/Under Frequency
- Over Current
- · High/Low Battery Voltage

- Battery Charger Current
- Phase to Phase and Phase to Neutral Short Circuits (I<sup>2</sup>T Algorithm)

#### 4.3 Inch Color Touch Screen Display

- Resistive Color Touch Screen
- Easily Identifiable Icons
- Multi-Lingual
- On Screen Editable Parameters
- Key Function Monitoring
- Three Phase Voltage, Amperage, kW, kVA, and kVAr

SPEC SHEET

2 of 7

- Selectable Line to Line or Line to Neutral Measurements
- Frequency
- Engine Speed
- Engine Coolant Temperature
- Engine Oil Pressure
- Engine Oil Temperature
- Battery Voltage
- Hourmeter

Diagnostics

•

· Warning and Alarm Indication

Maintenance Events/Information

**EPA Certified Stationary** 

# **CONFIGURABLE OPTIONS**

#### **ENGINE SYSTEM**

- Heater with Shutoff Valves
- Engine Coolant Heater
- Oil Heater
- Level 1 Fan and Belt Guards (Enclosed Units Only)
- Radiator Duct Adapter (Open Set Only)

#### **ELECTRICAL SYSTEM**

- 10A UL Listed Battery Charger
- Battery Warmer

#### **ALTERNATOR SYSTEM**

- Alternator Upsizing
- Anti-Condensation Heater
- Tropical Coating

#### **CIRCUIT BREAKER OPTIONS**

- Main Line Circuit Breaker
- 2nd Main Line Circuit Breaker
- 3rd Main Line Circuit Breaker
- Shunt Trip and Auxiliary Contact
- Electronic Trip Breakers

## **GENERATOR SET**

- Extended Factory Testing (3-Phase Only)
- 8 Position Load Center

#### ENCLOSURE

- Weather Protected Enclosure
- Level 1 Sound Attenuated
- Level 2 Sound Attenuated
- Level 2 Sound Attenuated with Motorized Dampers
- Steel Enclosure
- Aluminum Enclosure
- Up to 200 MPH Wind Load Rating (Contact Factory for Availability)
- $\circ~$  AC/DC Enclosure Lighting Kit
- Enclosure Heaters (with Motorized Dampers Only)
- Door Open Alarm Horn

## DEMAND RESPONSE READY

#### **CONTROL SYSTEM**

- O NFPA 110 Compliant 21-Light Remote Annunciator
- Remote Relay Assembly (8 or 16)
- Remote E-Stop (Break Glass-Type, Surface Mount)
- Remote E-Stop (Red Mushroom-Type, Surface Mount)
- Remote E-Stop (Red Mushroom-Type, Flush Mount)
- 10A Engine Run Relay
- Ground Fault Annunciator
- 120V GFCI and 240V Outlets
- 100 dB Alarm Horn
- Damper Alarm Contacts (with Motorized Dampers Only)
- $\,\circ\,$  Wi-Fi Extension Kit

#### WARRANTY (Standby Gensets Only)

- 2 Year Extended Limited Warranty
- 5 Year Limited Warranty
- 5 Year Extended Limited Warranty
- 7 Year Extended Limited Warranty
- 10 Year Extended Limited Warranty

## **ENGINEERED OPTIONS**

#### **CONTROL SYSTEM**

- Spare Inputs (x4) / Outputs (x4)
- Battery Disconnect Switch

#### **GENERATOR SET**

- Special Testing
- Battery Box



**EPA Certified Stationary** 

# **APPLICATION AND ENGINEERING DATA**

## **DEMAND RESPONSE READY**

INDUSTRIAL

#### **ENGINE SPECIFICATIONS**

General

Make	Generac
Cylinder #	4
Туре	In-Line
Displacement - in <sup>3</sup> (L)	275.0 (4.5)
Bore - in (mm)	4.5 (114.3)
Stroke - in (mm)	4.25 (107.95)
Compression Ratio	9.94:1
Intake Air Method	Naturally Aspirated
Number of Main Bearings	5
Connecting Rods	Forged Steel, Fractured Split, Bushingless
Cylinder Head	Cast Iron
Cylinder Liners	Cast Iron
Ignition	Coil Near Plug Solid State Inductive
Piston Type	Cast Aluminum Flat Top
Crankshaft Type	Forged Steel
Lifter Type	Hydraulic
Intake Valve Material	Stainless Steel
Exhaust Valve Material	Stainless Steel
Hardened Valve Seats	High Steel Iron Alloy

#### Oil Filter Type Full-Flow Spin-On Cartridge Crankcase Capacity - qt (L) 21 (20) **Cooling System** Pressurized Closed Cooling System Type Pusher Fan Type 2,100 Fan Speed - RPM 20 (508) Fan Diameter - in (mm) Fuel System Fuel Type Natural Gas, Propane Fuel Injection Electronic Fuel Shut Off Dual NG Operating Fuel Pressure - in $H_2O$ (kPa) 5 - 14 (1.2 - 3.5) Propane Operating Fuel Pressure - in H<sub>2</sub>O (kPa) 7 - 14 (1.7 - 3.5) **Engine Electrical System** System Voltage 12 VDC Standard See Battery Index 0161970SBY

GENERAC

Gear Driven

Lubrication System

Oil Pump Type

Battery Voltage

Ground Polarity

#### Engine Governing

Governor	Electronic	System voltage
Frequency Regulation (Steady State)	±0.25%	Battery Charger Alternator
risquality risgulation (bloady blatto)	_0.2070	Battery Size

#### **ALTERNATOR SPECIFICATIONS**

Standard Model	K0050124Y21
Poles	4
Field Type	Revolving
Insulation Class - Rotor	Н
Insulation Class - Stator	Н
Total Harmonic Distortion	<5% (3-Phase Only)
Telephone Interference Factor (TIF)	<50

Standard Excitation	Synchronous Brushless
Bearings	Sealed Ball
Coupling	Direct via Flexible Disc
Prototype Short Circuit Test	Yes
Voltage Regulator Type	Full Digital
Number of Sensed Phases	All
Regulation Accuracy (Steady State)	±0.25%

12 VDC

Negative

# SPEC SHEET

EPA Certified Stationary

# **OPERATING DATA**

**DEMAND RESPONSE READY** 

INDUSTRIAL POWER

**GENERAC**<sup>®</sup>

#### **POWER RATINGS**

			Natur	al Gas			Pro	pane	
		Standby/Dema	ind Response	Prime		Standby/Dema	Standby/Demand Response		me
Alternator	Voltage	Power	Amps	Power	Amps	Power	Amps	Power	Amps
A0050044N21	Single-Phase 120/240 VAC @1.0pf	48 kW/48 kVA	200	45 kW/45 kVA	188	50 kW/50 kVA	208	45 kW/45 kVA	188
A0060044N21	Single-Phase 120/240 VAC @1.0pf	50 kW/50 kVA	208	45 kW/45 kVA	188	50 kW/50 kVA	208	45 kW/45 kVA	188
K0050124Y21	Three-Phase 120/208 VAC @0.8pf	48 kW/60 kVA	167	45 kW/56 kVA	156	50 kW/63 kVA	174	45 kW/56 kVA	156
K0060124Y21	Three-Phase 120/208 VAC @0.8pf	50 kW/63 kVA	174	45 kW/56 kVA	156	50 kW/63 kVA	174	45 kW/56 kVA	156
K0050124Y21	Three-Phase 120/240 VAC @0.8pf	48 kW/60 kVA	144	45 kW/56 kVA	135	50 kW/63 kVA	150	45 kW/56 kVA	135
K0060124Y21	Three-Phase 120/240 VAC @0.8pf	50 kW/63 kVA	150	45 kW/56 kVA	135	50 kW/63 kVA	150	45 kW/56 kVA	135
K0050124Y21	Three-Phase 277/480 VAC @0.8pf	50 kW/63 kVA	75	45 kW/56 kVA	68	50 kW/63 kVA	75	45 kW/56 kVA	68
K0060124Y21	Three-Phase 277/480 VAC @0.8pf	50 kW/63 kVA	75	45 kW/56 kVA	68	50 kW/63 kVA	75	45 kW/56 kVA	68
L008006N21	Three-Phase 346/600 VAC @0.8pf	50 kW/63 kVA	60	45 kW/56 kVA	54	50 kW/63 kVA	60	45 kW/56 kVA	54
L010006N21	Three-Phase 346/600 VAC @0.8pf	50 kW/63 kVA	60	45 kW/56 kVA	54	50 kW/63 kVA	60	45 kW/56 kVA	54

#### MOTOR STARTING CAPABILITIES (skVA)

skVA vs. Voltage Dip						
277/480 VAC	30%	208/240 VAC	30%			
K0050124Y21	98	K0050124Y21	75			
K0060124Y21	124	K0060124Y21	95			

**EPA Certified Stationary** 

## **OPERATING DATA**

#### **DEMAND RESPONSE READY**

INDUSTRIAL

GENERAC

#### **FUEL CONSUMPTION RATES\***

	Propane – scfh (m³/hr)	
Percent Load	Standby	Prime
25%	107 (3.0)	105 (3.0)
50%	155 (4.4)	138 (3.9)
75%	198 (5.6)	172 (4.9)
100%	249 (7.1)	209 (5.9)
	Percent Load 25% 50% 75%	Percent Load Standby   25% 107 (3.0)   50% 155 (4.4)   75% 198 (5.6)

\* Fuel supply installation must accommodate fuel consumption rates at 100% load.

#### COOLING

		Standby	Prime
Air Flow (Fan Air Flow Across Radiator) - Open Set	scfm (m <sup>3</sup> /min)	3,511 (	99.4)
Coolant Flow	gpm (Lpm)	38 (14	2.7)
Coolant System Capacity	gal (L)	3 (11	.4)
Maximum Operating Ambient Temperature	°F (°C)	122 (	50)
Maximum Operating Ambient Temperature (Before Derate)		See Bulletin No.	0199270SSD
Maximum Additional Radiator Backpressure	in H <sub>2</sub> O (kPa)	0.5 (0.	.12)

#### **COMBUSTION AIR REQUIREMENTS**

				Standby	Prime			
	Flow at	t Rated Power -	· scfm (m <sup>3</sup> /min)	99.7 (2.8)	90.3 (2.6)			
ENGINE				EXHAUST				
		Standby	Prime				Standby	Prime
Rated Engine Speed	RPM	1,800	1,800	Exhaust Flow (Rated Output)		scfm (m <sup>3</sup> /min)	279 (7.9)	256 (7.2)
Horsepower at Rated kW**	hp	77	69	Maximum Exhaust Backpressure (Post Silencer)		inHg (kPa)	0.75 (2.54)	0.75 (2.54)
Piston Speed	ft/min (m/min)	1,275 (389)	1,275 (389)	Exhaust Temperature (Rated Output	ut)	°F (°C)	1,361 (738.3)	1,361 (738.3)
BMEP	psi (kPa)	126 (865)	113 (779)					

\*\* Refer to "Emissions Data Sheet" for maximum bHP for EPA and SCAQMD permitting purposes.

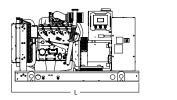
Deration - Operational characteristics consider maximum ambient conditions. Derate factors may apply under atypical site conditions.

Please contact a Generac Power Systems Industrial Dealer for additional details. All performance ratings in accordance with ISO3046, BS5514, ISO8528, and DIN6271 standards. Standby - See Bulletin 0187500SSB

Prime - See Bulletin 0187510SSB


EPA Certified Stationary

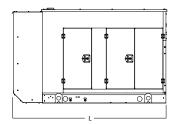
# **DIMENSIONS AND WEIGHTS\***

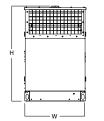


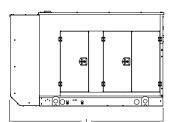


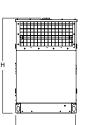
		•				
•	6		\$			ŧ.
		ন্দ্র		æ		ŀ
·						
	<u>م</u>		\$			ŧ.
$\overline{)}$	း စွဲဝ		_		୦ର୍ତ୍ତି	1











WEATHER PROTECTED ENCLOSURE

**OPEN SET** 

L x W x H - in (mm)

L x W x H - in (mm)

Weight - Ibs (kg)

Weight - Ibs (kg)

## LEVEL 1 SOUND ATTENUATED ENCLOSURE

L x W x H - in (mm)	94.8 (2,408) x 38.0 (965) x 57.5 (1,461)
Weight - Ibs (kg)	Steel: 2,258 - 2,329 (1,024 - 1,056) Aluminum: 1,987 - 2,061 (901 - 935)

#### **LEVEL 2 SOUND ATTENUATED ENCLOSURE**

L x W x H - in (mm)	94.8 (2,408) x 38.0 (965) x 57.5 (1,461)
Weight - Ibs (kg)	Steel: 2,341 - 2,414 (1,062 - 1,095) Aluminum: 2,071 - 2,144 (939 - 972)

\* All measurements are approximate and for estimation purposes only.

#### YOUR FACTORY RECOGNIZED GENERAC INDUSTRIAL DEALER

Specification characteristics may change without notice. Please contact a Generac Power Systems Industrial Dealer for detailed installation drawings.

7 of 7

#### 

78.1 (1,984) x 37.3 (947) x 44.4 (1,128)

1,675 - 1,748 (760 - 793)

94.8 (2,408) x 38.0 (965) x 57.5 (1,461) Steel: 2,160 - 2,233 (980 - 1,013)

Aluminum: 1,894 - 1,965 (859 - 891)

# **DEMAND RESPONSE READY**