Technical sheet:

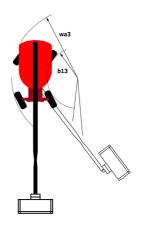
# TJ 65+

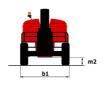


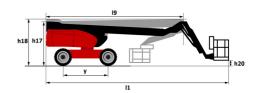


	12 02 1 0.00	13 03+ Orcated on Maron 01, 2020 at 0.02.10 1 M 010	
Capacities		Imperial	
Working height	h21	72 ft 2 in	
Platform height	h7	64 ft 9 in	
Max. outreach		58 ft 4 in	
Pendular arm rotation (bottom)		+-63 °	
Platform capacity	Q	899 lb	
Turret rotation		360 °	
Platform rotation (right / left)		90 ° / 90 °	
Number of people (indoor / outdoor)		3 / 3	
Weight and dimensions			
Platform weight*		29983 lb	
Platform dimensions (length x width)	lp / ep	7 ft 7 in x 2 ft 11 in	
Overall length	I1	33 ft	
Overall width	b1	8 ft 2 in	
Overall height	h17	8 ft 9 in	
Overall length (stowed)	19	24 ft 1 in	
Overall height (stowed)	h18	9 ft 11 in	
Floor height (access)	h20	1 ft 3 in	
Jib length	I13	6 ft 7 in	
Counterweight offset (turret at 90°)	a7	4 ft 5 in	
External turning radius	Wa3	14 ft 5 in	
Ground clearance at centre of wheelbase	m2	1 ft 5 in	
Wheelbase	у	9 ft 2 in	
Performances			
Drive speed - stowed		3 mi/h	
Drive speed - raised		0.62 mi/h	
Gradeability		40 %	
Wheels			
Tyres type		Solid Tyres Cured-On	
Standard tyres		40 x 14 ln / 1025 x 365 mm	
Drive wheels (front / rear)		2/2	
Steering wheels (front / rear)		2/2	
Braking wheels (front / rear)		2/2	
Engine/Battery			
Engine brand / model		Kubota - D1803-CR-TIE4B	
I.C. Engine power rating / Power (kW)		49.60 Hp / 37 kW	
Miscellaneous			
Ground Pressure		265 PSI	
Hydraulic Pressure		5802 PSI	
Hydraulic tank capacity		25 US gal	
Fuel tank		19 US gal	
Vibration on hands/arms		< 0 m/s²	
Standards compliance			
This machine is in compliance with:		ANSI A92.20-2018 CSA B354.6 ICES-002-Issue 6 Standard Canadian EMC	

## TJ 65+ - Dimensional drawing







### **Equipment**

### 230V Predisposition 4 simultaneous movements 4 wheel drive 4 wheel steer with crab mode Audible alarm and illuminated indicator lamp (leveling, overload, lowering) Backup electrical pump Basket 2,300 mm Continuous turret rotation Differential locking on rear axle Drive enable Electronic platform compensation Emergency stop button in platform and on frame Engine on swivel chair Front axle with limited slip Fuel gauge with low level indicator Integrated diagnostic assistance Lights Management via engine speed bearing Oscillating front axle Protective cover for control panel Remote control for transport

Optional
110 V American plug with differential circuit breaker
Beep on every movement
Beep upon travel
Biodegradable oil
Coded anti-start
Cold weather kit
Electric generator
Key lock on turret cover
Non-marking tyres
Panel support kit
Pipe Handler
SMS : Safe Man System
Screen protection on the lower box control
Water predisposition
Welder ready package
Working light





#### **Head Office**

B.P. 249 - 430 rue de l'Aubinière 44150 Ancenis Cedex - France Tel: +33 (0)2 40 09 10 11 - Fax: +33 (0)2 40 09 10 97 www.manitou.com



This publication provides a description of the configuration versions and options for Manitou products, which may differ for equipment. The equipment presented in this brochure may be part of a series, as an option, or it may not be available, depending on the versions. Manitou reserves the right, at any time and without notice, to amend the specifications described and represented. The specifications provided do not bind the manufacturer. For more details, please contact your Manitou agent. This is not a contractually binding document. The presentation of the products is not contractually binding. List of specifications non-exhaustive. The logos as well as the visual identity of the company are owned by Manitou and cannot be used without authorisation. All rights reserved. The photos and diagrams contained in this brochure are only provided for consultation and information purposes.

MANITOU BF SA - Limited company with board of directors - Share capital: 39,668,399 euros - 857 802 508 RCS Nantes