4-Wheel Drive SPECIFICATIONS

4-Wheel Drive Specifications				
Height	9′ 11″			
Width	8′ 5″			
Length (with attachment)	22'			
Weight (with attachment)	25,900 lbs.			
Ground Clearance	19"			
Turning Radius	13'			
Ground Pressure	9.3 PSI			
Gradeability	25 degree slope			
Road Speed	17 mph			
Drive	Hydrostatic			
Engine	Cummins 260 HP			
Controls				
Steering	Steering Wheel			
Right Joystick	Cutter Head Movement			
Foot Pedal	Travel			
Wheels/Tires	710/45-26.5 20-Ply Forestry			
Climate Control	Pressurized CAB with Heating—Air Conditioning			
Fuel Capacity	54 gallons			
Head Option	M550h-2110/2410*			
Winch	20,000 lb. Pull			

Stand		
	2140	11111111

Rear view monitor (camera)

Forward & rear floodlights

Polycarbonate windows

Fore & Aft Slope Indicators

Strobe Lights

Cab Doors Closed Sensor

Lockable front/rear differential and parking brakes are fail safe

E-stop shutdown

Backup Alarm

Fire Extinguisher Holder

Operator Present Seat Switch

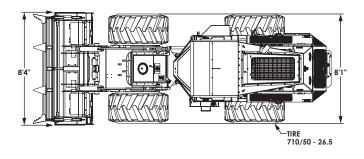
Special Features

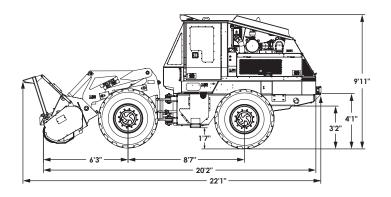
12-volt accessory power and 5-volt USB accessory charger

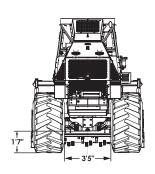
Touch Screen Display

^{*}Other options available upon request.

4-Wheel Drive SPECIFICATIONS









JARRAFF.COM | 800-767-7112

Jarraff Industries LLC 1731 Gault Street, St. Peter, MN 56082