

Section: 30-35-SS September 2021

8" Hydraulically Driven Submersible System Model H8TP-SS-TD3.6L4 (SS-SuperSilent) Size 8" Trash Pump Holland Pump Company Corporate Office: 7312 Westport Place West Palm Beach, FL 33413 USA 1-800-451-0769 www.hollandpump.com

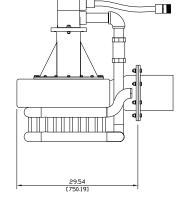
## PUMP SPECIFICATIONS

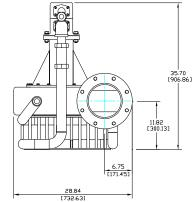
Size: 8" Trash Pump Volute: Stainless Steel Impeller: Semi-open, 3 Vane. Solids: Handles 4" diameter compressible spherical solids. Impeller Shaft: High strength steel

Seal: Rotary Mechanical, oil-lubricated, carbon & ceramic or optional Tungsten Carbide or Silicon Carbide

## Hydraulic System

**Hydraulic Reservoir level:** 50 gallon capacity with twin 10 micron spin on oil filter **Hydraulic Oil:** Petroleum based AW68 Furnished standard (optional canola biodegradeable oil or mineral based non-toxic inherently bio-degradeable oil available) **Hydraulic Pump:** Denison vane type positive





Holland 8" Trash Pump

displacement pump with pilot operated Denison relief valve **Hydraulic Motor:** Vickers vane type positive displacement motor; option Stainless Steel hat to protect Hydraulic motor **Heat Exchanger:** Double row, SCH 40 pipe with integral intake basket (optional engine mounted oil cooler available) **Hydraulic Hose:** 50' set of SAE 100R2, two wire braid high-pressure hose

**Pump Head Pressure Relief System:** Available as option to protect system against improper connection or interruption of hydraulic oil flow from pump head to power unit

## ENGINE SPECIFICATIONS

Model: Deutz TD3.6L4, Tier 4 Final Type: 4 Cylinder, 4 Stroke, Turbocharged, Liquid Cooled Diesel Engine Displacement: 3.6L (220cu.in.) Governor: Electronic Lubrication: Forced Circulation Air Cleaner: Dry Type with Replaceable Element Lube Oil Capacity: 2.9 U.S. Gallons (9L) Coolant Capacity: 3.4 U.S. Gallons (13L) Fuel Tank: Integral 114 U.S. Gallon Capacity (#2 Diesel Fuel) Full Load Operating Time: 60 Hours Minimum @ 2000 PSI Starter: 12 Volt, 2.0 kW

H8TP @ 2000 PSI	Capacity of Pump in U.S. Gallons per Minute (gpm) (Continuous Performance)
20' / 9.14m	2450/556
10' / 4.54m	2700/613

**Standard Features:** Cast Iron Engine Block, SAE Flywheel and Flywheel Housing, Ecoplus Oil and Fuel Filters, Glow Plug Starting Aid, Integral Inlet and Manifold, Gear Driven Coolant Pump, Cast Iron Exhaust Manifold with Center Side Outlet, Standard Instrument Panel: Engine Temperature and Low Oil Pressure with optional Gauge, Key Start, and Hour Meter **Optional Features:** Site or DOT Highway Trailer, Automatic Remote Start and Stop, HANS (Holland Automatic Notification System), NEMA 4 Instrument Package Covering: Air Filter, Fuel Filter, Engine Temperature, Fuel Level, Engine Oil Pressure, Hour Meter, Amp Meter, Hydraulic Oil Pressure

Deutz Published Performance: Maximum Continuous Power: 74 BHP (55.4kW) @ 2400 RPM

Section: 30-35-SS September 2021



8" Hydraulically Driven Submersible System Model H8TP-SS-TD3.6L4 (SS-SuperSilent) Size 8" Trash Pump Holland Pump Company Corporate Office: 7312 Westport Place West Palm Beach, FL 33413 USA 1-800-451-0769 www.hollandpump.com

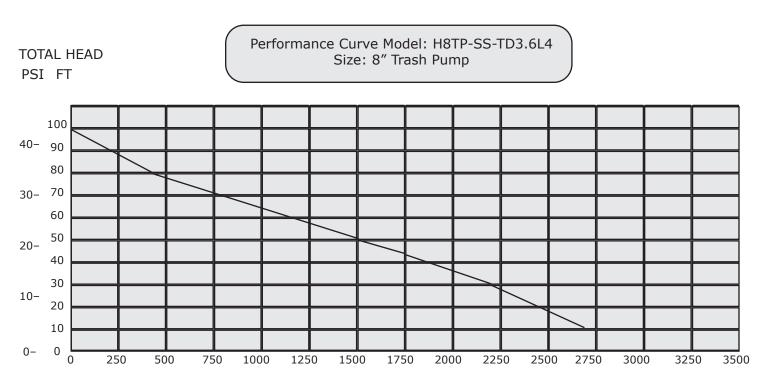
Skid Base DOT Trailer Pump

528

N/A 19

Approximate Dimensions Powered by Deutz TD3.6L4 Diesel Engine, Optional Single Axle Trailer Shown

Diesel Engine, Shown	Ship	Weight (lbs) pping Weight (lbs) ort Crate Size (cu. fl	2568 N/A t) 198	2968 N/A N/A
[2673.35] 105.25		[2362.20]	[1568.45] 61.75 ALL DIMENSION	



U.S. Gallons Per Minute (GPM) @ 2000 PSI