2024 F-750 Diesel Crew Cab Base (W7D)

Price Level: 415

Selected Equip & Specs

Dimensions

GCWR: 50,000 lbs.

Vehicle body length: 270"

Vehicle body height: 94"

Front track: 84"

Turning radius (to curb): 25'

• Rear tire outside width: 96"

Frame section modulus: 15 cu.in.

Frame rail depth: 10"

Frame rail thickness: 0"

Front bumper to front axle: 39"

• Rear brake diameter: 15.0"

Headroom second-row: 40.8"

Leg room second-row: 42.1"

Shoulder room second-row: 68.0"

Hip room second-row: 67.6"

• Driver distance from axle: 54"

• Vehicle body width: 97"

• Wheelbase: 182"

Rear track: 73"

Cab to axle: 72"

• Axle to end of frame: 49"

• Frame yield strength (psi): 80000

• Frame rail width: 3"

• Frame rail section: 10"

• Front brake diameter: 15.0"

Headroom first-row: 40.7"

• Leg room first-row: 41.4"

• Shoulder room first-row: 68.0"

Hip room first-row: 67.6"

Powertrain

 6.7L V-8 diesel direct injection, intercooled turbo, diesel, engine with 270HP

Compression ignition system

Torque: 700 lb.-ft.@1500 RPM

Fuel/water separator

Engine retarder system

75 mph speed limiter

Rear-wheel drive

• Low-speed ABS traction control

• Engine cylinders: V-8

Horsepower: 270 HP@2400 RPM

Radiator

· Auxiliary power take-off

· RNDM shift indicator

• 10-speed automatic

Recommended fuel: diesel

Standard rear differential

Fuel Economy and Emissions

Federal emissions

Suspension and Handling

Standard ride suspension

Driveability

- Hydraulic disc brakes
- 4-wheel antilock (ABS) brakes
- Hill start assist
- Leaf spring front suspension
- Rigid axle rear suspension
- Hydraulic power-assist steering system

- Standard grade front shock absorbers
- Front and rear ventilated disc brakes
- · Four channel ABS brakes
- Rigid axle front suspension
- Tapered leaf front suspension
- Leaf spring rear suspension
- Re-circulating ball steering



Randall Reed's Planet Ford 635 | 3601 S. Shiloh Rd. Garland Texas | 750414015

2024 F-750 Diesel Crew Cab Base (W7D)

Price Level: 415

Selected Equip & Specs (cont'd)

2-wheel steering system

Body Exterior

- Side assist steps
- Clearcoat paint
- Black side window trim
- Black door handles
- 2 front tow hooks
- Black grille
- Black door mirrors
- Convex spotter in driver and passenger side door mirrors
- Conventional right rear passenger door
- White front wheels
- White rear wheels
- Disc rear wheel

Convenience

- Manual door locks
- Manual first-row windows
- Driver foot rest
- Standard glove box
- 2 beverage holders
- Dashboard storage
- Steering column lever gearshift location
- Upfitter switches
- Comfort
 - Manual climate control
 - Full headliner coverage
 - Full floor coverage
 - Carpet rear seatback upholstery
 - Manual telescopic steering wheel
- Seats and Trim
 - Seating capacity: 5
 - Folding driver seat back
 - 4 driver seats way-direction
 - Bucket passenger seat
 - Low passenger seat back
 - Manual fore/aft

- 4 doors
- Monotone paint
- · Black windshield trim
- Black front bumper
- Straight front bumper ends
- · Hood mounted grille
- Trailer style side mirrors
- Conventional left rear passenger door
- English measure truck 279/82R22.5 AS BSW front and rear tires
- · Steel front wheels
- Steel rear wheels
- 22.5 x 8.25-inch front and dual rear wheels
- Cruise control with steering wheel mounted controls
- · Partial floor console
- Fixed rear windshield
- Front beverage holders
- Instrument panel bin
- · Dual electric horn
- Trip computer
- · Cloth headliner material
- Full vinyl floor covering
- Vinyl rear seat upholstery
- · Manual tilting steering wheel
- · Urethane steering wheel
- · Bucket driver seat
- Low driver seat back
- Manual fore/aft
- Fixed passenger seat back
- 4 passenger seats way-direction
- · Driver seat armrest



Price Level: 415

Selected Equip & Specs (cont'd)

- Front passenger seat armrest
- Split-bench rear seat
- **Entertainment Features**
 - AM/FM stereo radio
 - Auxiliary input jack
 - Speakers number: 2
 - Steering wheel mounted audio controls
 - Fixed audio antenna

· Seek scan

· External memory control

· Fixed rear seats

· Standard grade speakers

· Vinyl front seat upholstery

· Wireless audio streaming

Lighting, Visibility and Instrumentation

- Analog instrumentation display
- In-radio display clock
- Oil pressure gauge
- Oil temperature gauge
- Engine hour meter
- Light tinted windows
- Halogen headlights
- Multiple enclosed headlights
- DRL preference setting
- Speed sensitive wipers
- Variable instrument panel light
- Cab clearance lights

- Trip odometer
- Tachometer
- Engine/electric motor temperature gauge
- Transmission fluid temperature gauge
- · Diesel exhaust fluid (def) gauge
- · Aero-composite headlights
- · Auto on/off headlight control
- · Delay-off headlights
- · Variable intermittent front windshield wipers
- · Rear reading lights
- Daytime running lights
- · Delay interior courtesy lights

Technology and Telematics

Handsfree wireless device connectivity

Safety and Security

- Front height adjustable seatbelts
- Electronic stability control system

- 1 USB port
- Vehicle tracker

Dimensions

General Weights

| Curb weight | 11,094 lbs. |
|-------------|-------------|
| Front GAWR | 10000 lbs. |
| GVWR | 31000 lbs. |

Rear curb weight 4,083 lbs. Rear GAWR 21000 lbs. GCWR 50000 lbs.

Trailering Weights

GCWR 50,000 lbs.

Weights



Price Level: 415

| 1100 201011110 | |
|---|--|
| Selected Equip & Specs (cont'd) Maximum GVWR 37,000 lbs. | Max RBM (inlbs.) 1,275,200 max RBM (inlbs.) |
| Nominal RBM (inlbs.) 1,211,200 nominal RBM (inlbs.) | |
| Front Weights | |
| Front curb weight 7,011 lbs. Spring rating front 10,000 lbs. | Axle capacity front 10,000 lbs. Tire/wheel capacity front 12,350 lbs. |
| Rear Weights | |
| Axle capacity rear 21,000 lbs. Tire/wheel capacity rear 23,360 lbs. | Spring rating rear 21,000 lbs. |
| Exterior Measurements | |
| Vehicle body length270"Vehicle body height94"Front frame height loaded35"Front frame height unloaded37"Rear frame height loaded36"Turning radius (to bumper)26'Width - mirrors extended116"Rear track73"Turning radius (to curb)25'Rear tire outside width96"Frame section modulus15 cu.in.Frame rail depth10"Frame rail thickness0"Front bumper to front axle39" | Vehicle body width97"Wheelbase182"Front brake diameter15.0"Rear brake diameter15.0"Rear frame height unloaded38"Width - mirrors folded90"Front track84"Driver distance from axle54"Cab to axle72"Axle to end of frame49"Frame yield strength (psi)80000Frame rail width3"Frame rail section10" |
| Headroom Headroom first-row 40.7" | Headroom second-row 40.8" |
| Legroom | rioddiodiii occond row |
| Leg room first-row 41.4" | Leg room second-row 42.1" |
| Shoulder Room | |
| Shoulder room first-row 68.0" | Shoulder room second-row 68.0" |
| Hip Room | |
| Hip room first-row 67.6" | Hip room second-row 67.6" |
| Powertrain | |
| Engine Engine 6.7L V-8 diesel direct injection, intercooled turbo, diesel, engine with 270HP Engine cylinders V-8 | Valves per cylinder 4 Engine location Front mounted engine |
| | |



Price Level: 415

| 100 2010.1 110 | |
|--|---|
| Selected Equip & Specs (cont'd) Ignition Compression ignition system | Engine mounting direction Longitudinal mounted |
| Engine block material Iron engine block | engine Cylinder head material Aluminum cylinder head |
| · · | Cylinder nead material Aluminum Cylinder nead |
| Engine Specs | 405.0 |
| Displacement 6.7L | cc 405.9 cu.in. |
| Bore 3.9" Compression ratio 16.2 | Stroke 4.25" Governed RPM 3200 RPM |
| · | Governed RPIVI 3200 INFIVI |
| Engine Power | 700 II. 4 @4500 DDM |
| Horsepower 270 HP@2400 RPM | Torque 700 lbft.@1500 RPM |
| Alternator | |
| Alternator amps 200A | Alternator type Heavy-duty alternator |
| Battery | |
| Battery type Dual lead acid battery Battery step Battery run down protection Battery run down protection | Battery rating 1500CCA Battery location Battery location forward right |
| Engine Extras | |
| Radiator Auxiliary power take-off Auxiliary power take-off | Fuel/water separator Engine retarder Engine retarder Engine retarder system |
| Shift indicator RNDM shift indicator | |
| Transmission | |
| Transmission 10-speed automatic | Transmission electronic control Transmission electronic control |
| Speed limiter 75 mph speed limiter | Overdrive transmission Overdrive transmission |
| Lock-up transmission Lock-up transmission | First gear ratio 4.615 |
| Second gear ratio 2.919 | Third gear ratio 2.132 |
| Fourth gear ratio 1.773 | Fifth gear ratio 1.519 |
| Sixth gear ratio 1.277 Seventh gear ratio 1 | Reverse gear ratio 4.695 Eighth gear ratio 0.851 |
| Ninth gear ratio 0.687 | Tenth gear ratio 0.632 |
| Stall ratio 1.97 | Selectable mode transmission Selectable mode transmission |
| Sequential shift control Sequential shift control PTO transmission provision PTO transmission provision | Transmission oil cooler Transmission oil cooler |
| Drive Type | |
| Drive type Rear-wheel drive | |
| Drivetrain | |
| Axle speed Single axle speed | |
| | |



Price Level: 415

Selected Equip & Specs (cont'd)

| Exi | ha | ust |
|-----|----|-----|
| | | |

Tailpipe Aluminized steel single exhaust Additional muffler type horizontal Additional muffler location right Additional tailpipe location right

Fuel

Fuel type diesel

Fuel Tank

Front left fuel tank shape rectangular Front left fuel tank capacity 65.01 US gallons DEF capacity 8.00 gal.

Drive Feature

Traction control Low-speed ABS traction control Differential Standard rear differential

Fuel Economy and Emissions

Emissions

Emissions Federal emissions

Suspension and Handling

Suspension

Suspension Standard ride suspension Front shock absorbers Standard grade front shock absorbers

Driveability

Brakes

Brake type Hydraulic disc brakes Ventilated brakes Front and rear ventilated disc

brakes

ABS brakes Four channel ABS brakes ABS brakes 4-wheel antilock (ABS) brakes

Brake Assistance

Hill start assist Hill start assist

Front Suspension

Suspension ride type front Rigid axle front Suspension type front Leaf spring front

suspension suspension

Front Spring

Regular front springs Springs front Tapered leaf front suspension

Rear Spring

Springs rear Multi-leaf rear suspension Rear springs Regular grade rear springs

Auxiliary rear spring Rubber auxiliary rear spring



body panels

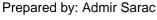
Mirrors

2024 F-750 Diesel Crew Cab Base (W7D)

Price Level: 415

| | Selected | Equip | & Specs | (cont'd) |
|--|----------|-------|---------|----------|
|--|----------|-------|---------|----------|

| Selected Equip & Specs (cont'd) | |
|--|--|
| Rear Suspension | |
| Suspension type rear Leaf spring rear suspension | Suspension ride type rear Rigid axle rear suspension |
| Steering | |
| Steering Hydraulic power-assist steering system Steering type number of wheels 2-wheel steering system | Steering type |
| Exterior | |
| Front Wheels | |
| Front wheels diameter 22.5" | Front wheels width 8.3" |
| Rear Wheels | |
| Rear wheels diameter 22.5" | Rear wheels width 8.3" |
| Front And Rear Wheels | |
| Appearance none | |
| Front Tires | |
| Aspect 82 Sidewalls BSW Type english measure truck tire Front wheel - RPM 497 | Diameter22.5"TreadASWidth279mm |
| Rear Tires | |
| Aspect 82 Sidewalls BSW Type english measure truck tire Rear wheel - RPM 497 | Diameter22.5"TreadASWidth279mm |
| Body Exterior | |
| Exterior Features | |
| Number of doors 4 doors Front splash guards Front splash guards | Side steps Side assist steps |
| Frame | |
| Clean CA frame Clean CA frame | |
| Body | |
| Body panels Composite and galvanized steel | |







2024 F-750 Diesel Crew Cab Base (W7D)

Price Level: 415

Selected Equip & Specs (cont'd)

Convex spotter in driver and passenger side door mirrors

Tires

Front tires LT load rating G Rear tires LT load rating G

Wheels

Front wheel type Disc front wheel Dual rear wheels Dual rear wheels

Number of front wheel studs 10 front wheel studs Number of rear wheel studs 10 rear wheel studs

Convenience

Door Locks

Door locks Manual door locks

Cruise Control

Cruise control With steering

wheel mounted controls

Exterior Mirrors

Folding door mirrors Manual folding door mirrors

Front Side Windows

First-row windows Manual first-row windows

Floor Console

Floor console Partial floor console

Passenger Visor

Visor passenger mirror Passenger visor mirror

Power Outlets

12V power outlets 2 12V power outlets

Pedals

Driver foot rest Driver foot rest

Rear Windshield

Rear windshield Fixed rear windshield

Storage

Number of beverage holders 2 beverage holders Glove box Standard glove box

Dashboard storage Dashboard storage

Windows Rear Side

Second-row windows Manual second-row

windows

Beverage holders Front beverage holders Instrument panel storage Instrument panel bin



Price Level: 415

| | Selected | Equip | & Specs | (cont'd) |
|--|----------|-------|---------|----------|
|--|----------|-------|---------|----------|

| Miscel | laneous |
|----------|-----------|
| IVIISCEI | iai icous |

Trip computer Trip computer Gearshift location Steering column lever gearshift location

Upfitter switches Upfitter switches Horn Dual electric horn

Comfort

Climate Control

Climate control Manual climate control

Headliner

Headliner coverage Full headliner coverage Headliner material Cloth headliner material

Floor Trim

Floor coverage Full floor coverage Floor covering Full vinyl floor covering

Second-Row Seat Trim

Rear seat upholstery. Vinyl rear seat upholstery Rear seatback upholstery Carpet rear seatback

upholstery

Steering Wheel

Steering wheel telescopic Manual telescopic

steering wheel

Steering wheel tilt Manual tilting steering wheel

Steering wheel material Urethane steering wheel

Seats and Trim

Seat Capacity

Seating capacity 5

Front Seats

Front seat type Bucket driver seat Front seat type Bucket passenger seat Driver seat back type Low driver seat back Driver seat back Folding driver seat back Driver seat fore/aft Manual fore/aft Driver seats way-direction 4 driver seats way-

direction

Passenger seat backFixed passenger seat back

Passenger seat back type Low passenger seat back

Passenger seats way-direction 4 passenger seats

way-direction

Passenger seat fore/aft Manual fore/aft

Armrests front driver Driver seat armrest

Armrests front passenger Front passenger seat armrest

Rear Seats

Bench seats Split-bench rear seat Folding second-row seats 60-40 folding rear seats

Fixed rear seats Rear seats fixed or removable Rear seat direction Front facing rear seat



Price Level: 415

Selected Equip & Specs (cont'd)

2024 F-750 Diesel Crew Cab Base (W7D)

Rear seat folding position Fold-up rear seat cushion

Front Seat Trim

Front seat upholstery Vinyl front seat upholstery

Front seatback upholstery. Carpet front seatback

Engine hour meter Engine hour meter

upholstery

Gearshifter Material

Gearshifter material Urethane gear shifter

material

Entertainment Features

Radio Features

Aux input jack Auxiliary input jack External memory control

Seek scan Seek scan

Speakers

Speakers Standard grade speakers Speakers number

Audio Features

Steering mounted audio control Steering wheel Wireless streaming Wireless audio streaming

mounted audio controls

Lighting, Visibility and Instrumentation

Instrumentation

Trip odometer Trip odometer Instrumentation display Analog instrumentation

display

Instrumentation Displays

Clock In-radio display clock

Instrumentation Gauges

Tachometer Tachometer Oil pressure gauge

Transmission temperature gauge Transmission Oil temperature gauge Oil temperature gauge fluid temperature gauge

Engine/electric motor temperature

gauge Engine/electric motor temperature

gauge

DEF fluid gauge Diesel exhaust fluid (def)

gauge

Instrumentation Warnings

Oil pressure warning Oil pressure warning Low fuel warning Low fuel warning Low brake fluid warning Low brake fluid warning Battery charge warning Battery charge warning

Headlights on reminder Headlights on reminder Key in vehicle warning Key in vehicle warning



Randall Reed's Planet Ford 635 | 3601 S. Shiloh Rd. Garland Texas | 750414015

2024 F-750 Diesel Crew Cab Base (W7D)

Price Level: 415

Selected Equip & Specs (cont'd)

Door ajar warning Door ajar warning

Transmission fluid temperature

warning Transmission fluid temp warning

Glass

Tinted windows Light tinted windows

Headlights

Headlights Halogen headlights Auto headlights Auto on/off headlight control

Delay off headlights Delay-off headlights

Front Windshield

Wipers Variable intermittent front windshield

wipers

Interior Lighting

Variable panel light Variable instrument panel

light

Lights

Running lights Daytime running lights

Clearance lights Cab clearance lights

Technology and Telematics

Connectivity

Handsfree wireless device Handsfree

connectivity

USB Ports

USB ports 1 USB port

Safety and Security

Seatbelts

Height adjustable seatbelts Front height

adjustable seatbelts

Security System

Vehicle tracker Vehicle tracker

Traction Control

Electronic stability control Electronic stability

control system

Service interval warning Service interval indicator Low diesel exhaust fluid (DEF) warning. Low diesel exhaust fluid (DEF) warning

Headlight type Aero-composite headlights Multiple headlights Multiple enclosed headlights DRL preference setting DRL preference setting

Speed sensitive wipers Speed sensitive wipers

Rear reading lights Rear reading lights

Interior courtesy lights Delay interior courtesy

lights



11/01/2022

Randall Reed's Planet Ford 635 | 3601 S. Shiloh Rd. Garland Texas | 750414015

2024 F-750 Diesel Crew Cab Base (W7D)

Price Level: 415

| Available C | Options | | | |
|--------------|-----------------------------|--|---------------------------|-------------|
| Selected | Code | Description | MSRP | Invoice |
| General Info | | | | |
| | ORDER1 | Initial Order Date: 10/27/2022 | N/C | N/C |
| Engines | | | | |
| \checkmark | 99C | 6.7L Power Stroke V8 Turbo Diesel - 270 HP @ 2400 RPM | STD | STD |
| | _ | Exhaust Brake and manual regen capabilit 00. Includes CARB clean idle label - may be removed | • | 2 1500 rpm. |
| | 99E | 6.7L Power Stroke V8 Turbo Diesel - 300 HP @ 2500 RPM | \$1,995.00 | \$1,761.00 |
| | | Exhaust Brake and manual regen capabilit | | 2 1500 rpm. |
| | 99X | 6.7L Power Stroke V8 Turbo Diesel - 330 HP @ 2600 RPM | \$3,495.00 | \$3,084.00 |
| | _ | Exhaust Brake and manual regen capabilit | | 2 1500 rpm. |
| \checkmark | 425 | 50-State Emissions | N/C | N/C |
| | 41H | Engine Block Heater, Phillips, 120 Volt/750 Watt | \$155.00 | \$137.00 |
| | Includes removable | grille cover. | | |
| | 98R Allows Driver to Inh | Active Regen Control ibit Automatic Regen until Regen can be performed in | \$205.00 a Safe location. | \$181.00 |
| | 916 | Speed Limit - 65mph | N/C | N/C |
| | 917 | Speed Limit - 70mph | N/C | N/C |



11/01/2022

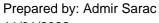
Randall Reed's Planet Ford 635 | 3601 S. Shiloh Rd. Garland Texas | 750414015

2024 F-750 Diesel Crew Cab Base (W7D)

Price Level: 415

| | Options (co | • | | _ |
|--------------|--|---|------------|------------|
| Selected | Code | Description | MSRP | Invoice |
| | 62G | Air Compressor, Bendix, 13.2 CFM Capacity - Includes Direct Reading Air Pressure Gauge | \$1,175.00 | \$1,037.00 |
| | For use as an | Air Source when Air Brakes are not selected. | | |
| | 94A | Engine Idle Shutdown Timer - 5 Minutes | \$25.00 | \$23.00 |
| | 94B | Engine Idle Shutdown Timer - 10 Minutes | \$25.00 | \$23.00 |
| | 94C | Engine Idle Shutdown Timer - 15 Minutes | \$25.00 | \$23.00 |
| | 94D | Engine Idle Shutdown Timer - 20 Minutes | \$25.00 | \$23.00 |
| Transmissio | ns | | | |
| \checkmark | 44D | Ford TorqShift HD 10-Speed Automatic - Double Overdrive, with PTO Provision | STD | STD |
| | Includes tow/hau | | | |
| Front Wheels | s & Tires | | | |
| \checkmark | 643 | Wheels, Front 22.5x8.25 White Powder Coated Steel, 10-Hole hub piloted, flanged nut, metric mount, 8.25 DC rims; with | STD | STD |
| | (200.75/////////////////////////////////// | nab photod, hanged hat, methe mount, 0.20 DO hins, with | | |
| | 64H | Wheels, Front 22.5x8.25 Aluminum, 10-Hole Alcoa Bright Polished w/Dura-Bright Seal on Both Sides | \$735.00 | \$649.00 |





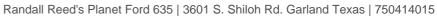
Randall Reed's Planet Ford 635 | 3601 S. Shiloh Rd. Garland Texas | 750414015

11/01/2022

2024 F-750 Diesel Crew Cab Base (W7D)

Price Level: 415

| Available | Options (co | ont'd) | | |
|--------------|-----------------|--|-------------|----------|
| Selected | Code | Description | MSRP | Invoice |
| | 649 | Wheels, Front 22.5x8.25 Black Wheel | \$60.00 | \$53.00 |
| | (285.75MM BC) h | nub piloted, flanged nut, metric mount, 8.25 DC rims; with s | steel hubs. | |
| \checkmark | T2B | Tires, Front Two 11R22.5G Goodyear Fuel Max RSA (497 rev/mile) | STD | STD |
| | T2A | Tires, Front Two 11R22.5H Goodyear Fuel Max RSA (497 rev/mile) | \$45.00 | \$40.00 |
| | T2E | Tires, Front Two 11R22.5H Michelin X Multi Energy Z (501 rev/mile) | \$240.00 | \$212.00 |
| | ТСН | Tires, Front Two 255/70R22.5H Goodyear Endurance RSA (566 rev/mile) | \$40.00 | \$36.00 |
| | T2F | Tires, Front Two 275/80R22.5G Michelin X Multi Energy Z (515 rev/mile) | \$190.00 | \$168.00 |
| | TRA | Tires, Front Two 295/75R22.5H Continental HSR3 (514 rev/mile) | \$130.00 | \$115.00 |
| | TDG | Tires, Front Two 295/80R22.5H Continental HSR2 SA (514 rev/mile) | \$210.00 | \$185.00 |
| Rear Wheels | s & Tires | | | |
| \checkmark | 663 | Wheels, Rear 22.5x8.25 White Powder Coated Steel, 10-Hole | STD | STD |

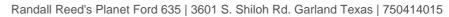


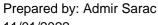


2024 F-750 Diesel Crew Cab Base (W7D)

Price Level: 415

| | | ont'd) | Available Options (co | Available |
|------------|-------------|--|-----------------------|--------------|
| Invoice | MSRP | Description | Selected Code | Selected |
| | steel hubs. | nub piloted, flanged nut, metric mount, 8.25 DC rims; with s | (285.75MM BC) | |
| \$733.00 | \$830.00 | Wheels, Rear 22.5x8.25 Aluminum, 10-Hole Alcoa Bright Polished w/Dura-Bright Seal on Both Sides | G6H | |
| | | ite powder-coated steel. | Inner wheel is w | |
| \$1,297.00 | \$1,470.00 | Wheels, Rear 22.5x8.25 DRW Aluminum, 10-Hole Alcoa Bright Polished w/Dura-Bright Seal on Both Sides | 66C | |
| | | ıminum. | Inner wheel is al | |
| \$106.00 | \$120.00 | Wheels, Rear 22.5x8.25 Black Wheel | 669 | |
| | steel hubs. | nub piloted, flanged nut, metric mount, 8.25 DC rims; with s | (285.75MM BC) | |
| \$128.00 | \$145.00 | Wheel, Spare 22.5x8.25 White Powder Coated Steel, 10-Hole - Quantity (One only) | □ 60Z | |
| STD | STD | Tires, Rear Four 11R22.5G Goodyear Fuel Max RSA (497 rev/mile) | R2B | \checkmark |
| \$84.00 | \$95.00 | Tires, Rear Four 11R22.5H Goodyear Fuel Max RSA (497 rev/mile) | R2A | |
| \$124.00 | \$140.00 | Tires, Rear Four 11R22.5G Goodyear Fuel Max RTD (493 rev/mile) | R2G | |
| \$155.00 | \$175.00 | Tires, Rear Four 11R22.5H Goodyear Fuel Max RTD (493 rev/mile) | □ R2H | |





2024 F-750 Diesel Crew Cab Base (W7D)

Price Level: 415

| Available | Options (co | ont'd) | | |
|-----------|-------------|--|----------|----------|
| Selected | Code | Description | MSRP | Invoice |
| | R2E | Tires, Rear Four 11R22.5H Michelin X Multi Energy Z (501 rev/mile) | \$480.00 | \$424.00 |
| | RMB | Tires, Rear Four 11R22.5H Michelin X Multi D (494 rev/mile) | \$405.00 | \$357.00 |
| | R2K | Tires, Rear Four 255/70R22.5H Goodyear Fuel Max RTD (563 rev/mile) | \$140.00 | \$124.00 |
| | RCH | Tires, Rear Four 255/70R22.5H Goodyear Fuel Max RSA (563 rev/mile) | \$80.00 | \$71.00 |
| | R2J | Tires, Rear Four 275/80R22.5G Michelin X Multi Energy D (514 rev/mile) | \$265.00 | \$234.00 |
| | R2F | Tires, Rear Four 275/80R22.5G Michelin X Multi Energy Z (515 rev/mile) | \$375.00 | \$331.00 |
| | RDG | Tires, Rear Four 295/80R22.5H Continental HSR2 SA (500 rev/mile) | \$425.00 | \$376.00 |
| | RRC | Tires, Rear Four 295/75R22.5H Continental HDR2 ECO PLUS (514 rev/mile) | \$310.00 | \$273.00 |
| | RRA | Tires, Rear Four 295/75R22.5H Continental HSR3 (514 rev/mile) | \$260.00 | \$229.00 |



11/01/2022

Randall Reed's Planet Ford 635 | 3601 S. Shiloh Rd. Garland Texas | 750414015

2024 F-750 Diesel Crew Cab Base (W7D)

Price Level: 415

| Selected | Options (co | Description | MSRP | Invoice |
|--------------|--|--|---|---|
| Brakes | | • | | |
| \checkmark | 67H | Hydraulic Brake System - Bosch HydroMax w/Traction Control tomatic adjustment, 4-channel ABS antilock brake system | STD | STD DSSA type rear axis |
| | | brake, Orscheln lever control, right of driver and hand op | | |
| | 152 | Trailer Connection Socket - 7- Way, Wired for Turn Signals Combined with Stop | \$100.00 | \$88.00 |
| | | f frame, for combined trailer stop, tail, turn, marker light ackage with cab connections for mounting customer inst | | er brake |
| | 154 | Trailer Connection Socket - 7- Way, Wired for Turn Signals, Separate of Stop | \$100.00 | \$88.00 |
| | | f frame, for separate trailer stop, tail, turn, marker light c ackage with cab connections for mounting customer ins | | r brake |
| | 67A | Air Brakes (4 WHEEL DRUM) - Straight Truck w/Traction Control | \$2,530.00 | \$2,233.00 |
| | pressure gauges, yellow knob parkir chambers mounte Rear brake size a during acceleratio | th ABS, Bendix Anti-Lock Brake System, 4-channel. Inclibrake lines color coded nylon, Bendix 13.2 CFM capacing brake control valve, automatic slack adjusters front and on front of rear axle, three drain valves and two air tarned components dependent upon axle selection. Uses ex n. Usage determined by the air brake package selected rated park brake lever. | ty air compressor, instrument nd rear, two rear spring parkir nks (Reference Body Builders risting ABS system to minimiz | panel mounted ng air brake Book for location). e wheel slipping |
| | Air Dryer, Bendix Mounted left fran compressor). | x AD/IS w/Heater ne rail (for Hydraulic brake diesel applications that includ | de air suspension or stand ald | one engine air |
| | 67D | Air Brakes (4 WHEEL DISC) w/Traction Control | \$3,755.00 | \$3,314.00 |
| | Includes: - Air Dryer, Bendix | rated park brake lever. x AD/IS w/Heater ne rail (for Hydraulic brake diesel applications that includ | de air suspension or stand ald | one engine air |
| | 67C | Air Brakes (FRONT DISC / REAR DRUM) - Straight Truck w/Traction Control | \$3,020.00 | \$2,665.00 |



11/01/2022

Randall Reed's Planet Ford 635 | 3601 S. Shiloh Rd. Garland Texas | 750414015

2024 F-750 Diesel Crew Cab Base (W7D)

Price Level: 415

| Available (Selected | Options (co | nt'd) Description | MSRP | Invoice |
|-------------------------|--|--|--|--|
| Selected | Bendix 13.2 CFM (| capacity air compressor, instrument panel mounted yellov | | |
| | hand operated par Includes: | k brake lever. | | |
| | - Air Dryer, Bendix | AD/IS w/Heater ne rail (for Hydraulic brake diesel applications that include | air suspension or stand alo | ne engine air |
| | 18A | Electronic Stability Control DELETE | Variable | Variable |
| | Deletes the standa | ard ESC feature. | | |
| | 98B | Final Upfit Center of Gravity - | N/C | N/C |
| | 300 | Low CG (38" to 48" FINAL | | |
| | | Center of Gravity) | | |
| | must be selected b upfit CG is known, | Electronic Stability Control Standard. When air brakes air by dealer when ordering. If the final CG is not known, use and the unit requires ESC for other features (such as Drihen ordering air brake during the specing process. Call Ti | the ESC delete (18A) featur iver Assist Technology) selec | re. Where the final ct the appropriate |
| | 98C | Final Upfit Center of Gravity - | N/C | N/C |
| _ | | Medium CG (48" to 58" FINAL | | |
| | | Center of Gravity) | | |
| | must be selected bupfit CG is known, | Electronic Stability Control Standard. When air brakes and by dealer when ordering. If the final CG is not known, use and the unit requires ESC for other features (such as Drihen ordering air brake during the specing process. Call To | the ESC delete (18A) featur iver Assist Technology) selec | e. Where the final ct the appropriate |
| | 98E | Final Upfit Center of Gravity - | N/C | N/C |
| | 90L | High CG (58" to 68" FINAL | | |
| | | Center of Gravity) | | |
| | must be selected bupfit CG is known, | Electronic Stability Control Standard. When air brakes are by dealer when ordering. If the final CG is not known, use and the unit requires ESC for other features (such as Drihen ordering air brake during the specing process. Call To | the ESC delete (18A) featur iver Assist Technology) sele | e. Where the final ct the appropriate |
| | | | N/C | N/C |
| | 98F | Final Upfit Center of Gravity - | 14/0 | 14/0 |
| | | Tanker High CG (58" to 68" | | |
| | must be selected b upfit CG is known, | FINAL Center of Gravity) Electronic Stability Control Standard. When air brakes at by dealer when ordering. If the final CG is not known, use and the unit requires ESC for other features (such as Drahen ordering air brake during the specing process. Call To | the ESC delete (18A) featur iver Assist Technology) selec | re. Where the final ct the appropriate |
| | 98J | Final Upfit Center of Gravity - Tanker Medium CG (48" to 58" | N/C | N/C |
| | | FINAL Center of Gravity) | | |



11/01/2022

Randall Reed's Planet Ford 635 | 3601 S. Shiloh Rd. Garland Texas | 750414015

2024 F-750 Diesel Crew Cab Base (W7D)

Price Level: 415

| Available | Options (co | ont'd) | _ | |
|---------------|---------------------------------------|---|--|---|
| Selected | Code | Description | MSRP | Invoice |
| | must be selected upfit CG is known | g Electronic Stability Control Standard. When air brakes a by dealer when ordering. If the final CG is not known, us a, and the unit requires ESC for other features (such as D when ordering air brake during the specing process. Call | e the ESC delete (18A) featu Priver Assist Technology) sele | re. Where the final ect the appropriate |
| | 62F | Brake Chamber Spring Relocated | \$45.00 | \$40.00 |
| | Relocated to rear | of rear axle for maximum ground clearance. | | |
| | 62D | Air Dryer, Bendix AD/IS w/Heater | \$460.00 | \$406.00 |
| | Mounted left fram compressor). | e rail (for Hydraulic brake diesel applications that include | air suspension or stand alor | ne engine air |
| | 158 Includes air lines | Trailer Air Brake Package to rear of frame, hand control valve and tractor protection | \$365.00 | \$322.00 |
| | 159 | Trailer Connection Socket - 7- Way, Wired for Turn Signals Combined with Stop | \$100.00 | \$88.00 |
| | Mounted at rear o | of frame, for combined trailer stop, tail, turn (compatible w | rith trailers that use combined | d stop, tail, turn |
| | 157 | Trailer Connection Socket - 7- Way, Wired for Turn Signals, Separate of Stop | \$100.00 | \$88.00 |
| | | of frame, for separate trailer stop, tail, turn, marker light ci with separate stop/turn). | ircuits (compatible with trailer | rs that have amber o |
| Front Axle an | d Suspension | | | |
| \checkmark | 43N | 10,000 lb. Cap. Non-Driving - Dana E-1002l - I-Beam Type | STD | STD |
| | 43P | 12,000 lb. Cap. Non-Driving - Dana E-1202I - I-Beam Type | \$525.00 | \$464.00 |
| | 43D | 14,000 lb. Cap. Non-Driving - Dana | \$1,280.00 | \$1,130.00 |

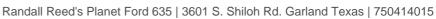


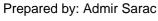
11/01/2022

2024 F-750 Diesel Crew Cab Base (W7D)

Price Level: 415

| | Options (co | • | | | | |
|---------------|--------------------|---|-----------------------------|------------|--|--|
| Selected | Code | Description | MSRP | Invoice | | |
| | 61D | Taper-Leaf Springs, Parabolic - 12,000 lb. Cap | \$305.00 | \$269.00 | | |
| | 2-leaf, 62" x 3.15 | ". Also includes, standard duty, dual, double acting shock a | absorbers. | | | |
| | 61E | Taper-Leaf Springs, Parabolic - 13,200 lb. Cap | \$365.00 | \$322.00 | | |
| | 3-leaf, 62" x 3.15 | ". Also includes, standard duty, dual, double acting shock a | absorbers. | | | |
| | 61F | Taper-Leaf Springs, Parabolic - 14,000 lb. Cap | \$425.00 | \$376.00 | | |
| | 3-leaf, 62" x 3.15 | ". Also includes, standard duty, dual, double acting shock a | absorbers. | | | |
| | 15S | Front Stabilizer Bar | \$490.00 | \$433.00 | | |
| | 60A | Lube, Front Axle, EmGard 50W, Synthetic Oil | \$50.00 | \$44.00 | | |
| \checkmark | 61C | Taper-Leaf Springs, Parabolic - 10,000 lb. Cap | STD | STD | | |
| | 2-leaf, 62" x 3.15 | ". Also includes, standard duty, dual, double acting shock a | absorbers. | | | |
| Rear Axle and | d Suspension | | | | | |
| \checkmark | 475 | 21,000 lb. Single Reduction - Open - Dana / Spicer 21060S | STD | STD | | |
| | NOTE: When spe | cifying an axle ratio, check performance guidelines for sta | rtability and gradeability. | | | |
| | 476 | 21,000 lb. Single Reduction - Locking - Dana / Spicer 21060D | \$1,830.00 | \$1,615.00 | | |
| | NOTE: When spe | ecifying an axle ratio, check performance guidelines for sta | rtability and gradeability. | | | |
| | 479 | 23,000 lb. Single Reduction - Open - Dana / Spicer S23-172 | \$2,320.00 | \$2,047.00 | | |
| | NOTE: When spe | cifying an axle ratio, check performance guidelines for sta | rtability and gradeability. | | | |





2024 F-750 Diesel Crew Cab Base (W7D)

Price Level: 415

| Price Level: 415 | | | | |
|-----------------------|--------------------------|--|---------------------------------|---|
| Available Selected | Options (co | ont'd) Description | MSRP | Invoice |
| | 47P | 23,000 lb. Single Reduction - Locking - Dana / Spicer S23- 172D ecifying an axle ratio, check performance guidelines for sta | \$2,100.00 | \$1,853.00 |
| | 47X | 26,000 lb. Single Reduction - Open - Dana / Spicer S26-190 | \$2,445.00 | \$2,158.00 |
| | 18P A heavy duty driv | Driveshaft Upgrade re line is optional. Heavy duty drive line components are regines or deep reduction low gear(s). The heavier SPL-140 ore durability is required by the vocation or customer. | N/A equired in more demanding a | N/A applications, such as endent and should |
| \checkmark | 68P 11-leaf. Includes | Multi-Leaf Springs - 21,000 lb. Cap 2,000 lb auxiliary springs for load stabilization. | STD | STD |
| | 68R 11-leaf. Includes | Multi-Leaf Springs - 23,000 lb. Cap 2,000 lb auxiliary springs for load stabilization. | \$230.00 | \$203.00 |
| | 68T 11-leaf. Includes | Multi-Leaf Springs - 31,000 lb. Cap 2,000 lb auxiliary springs for load stabilization. | \$490.00 | \$433.00 |
| | 961 | Shock Absorbers, Rear - Double Acting | \$165.00 | \$145.00 |
| | 607 | Lube, Rear Axle, EmGard 75W- 90, Synthetic Oil | \$100.00 | \$88.00 |
| | X4E | 4.63 Axle Ratio | N/C | N/C |
| | X4F | 4.78 Axle Ratio | N/C | N/C |
| | X4G | 4.88 Axle Ratio | N/C | N/C |



11/01/2022

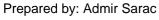
Randall Reed's Planet Ford 635 | 3601 S. Shiloh Rd. Garland Texas | 750414015

2024 F-750 Diesel Crew Cab Base (W7D)

Price Level: 415

| Available | Options (co | nt'd) | | |
|--------------|-------------|---|----------|----------|
| Selected | Code | Description | MSRP | Invoice |
| | X5F | 5.25 Axle Ratio | N/C | N/C |
| | X5B | 5.29 Axle Ratio | N/C | N/C |
| | X5D | 5.57 Axle Ratio | N/C | N/C |
| | X6A | 6.14 Axle Ratio | N/C | N/C |
| | X6B | 6.17 Axle Ratio | N/C | N/C |
| | X6D | 6.50 Axle Ratio | N/C | N/C |
| | X6E | 6.83 Axle Ratio | N/C | N/C |
| Wheelbase | | | | |
| \checkmark | 182WB | 182" Wheelbase/72" CA/49" AF/270" OAL | STD | STD |
| | 194WB | 194" Wheelbase/84" CA/49" AF/282" OAL | \$85.00 | \$75.00 |
| | 212WB | 212" Wheelbase/102" CA/70" AF/321" OAL | \$365.00 | \$322.00 |
| | 218WB | 218" Wheelbase/108" CA/70" AF/327" OAL | \$430.00 | \$380.00 |
| | 230WB | 230" Wheelbase/120" CA/75" AF/344" OAL | \$440.00 | \$389.00 |



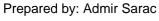


2024 F-750 Diesel Crew Cab Base (W7D)

Price Level: 415

| | Options (co | • | | |
|--------------|---|--|---------------------------------------|------------|
| Selected | Code | Description | MSRP | Invoice |
| | 236WB | 236" Wheelbase/126" CA/75" AF/350" OAL | \$515.00 | \$454.00 |
| | 248WB | 248" Wheelbase/136" CA/81" AF/368" OAL | \$855.00 | \$754.00 |
| | 254WB | 254" Wheelbase/144" CA/81" AF/374" OAL | \$875.00 | \$773.00 |
| | 260WB | 260" Wheelbase/150" CA/87" AF/386" OAL | \$890.00 | \$786.00 |
| | 266WB | 266" Wheelbase/156" CA/87" AF/392" OAL | \$910.00 | \$803.00 |
| Frame | | | | |
| \checkmark | 535 1,211,200 RBM. H Includes: - GVWR Limit: 37, | Single Channel - Straight 'C' 15.14 SM, 80,000 PSI ligh strength low alloy steel. 10.250" x 3.092" x 0.375" (. | STD 260.4mm x 78.5mm x 9.5mm). | STD |
| | 536 1,701,600 RBM. H | Single Channel - Straight 'C' 14.18 SM, 120,000 PSI leat treated alloy steel; 10.125" x 3.580" x 0.312" (257.2 | \$365.00 2mm x 90.9mm x 8.0mm). | \$322.00 |
| | 538 | Single Channel - Straight 'C' 16.98 SM, 120,000 PSI | \$650.00 | \$574.00 |
| | 2,037,600 RBM. H | leat treated alloy steel; 10.250" x 3.610" x 0.375" (260.4 | 4mm x 91.66mm x 9.5mm). | |
| | 539 2.413.200 RBM. H | Single Channel - Straight 'C' 20.11 SM, 120,000 PSI leat treated alloy steel; 10.375" x 3.705" x 0.438" (263.5 | \$1,075.00 5mm × 94.1mm × 11.1mm). | \$949.00 |
| | 41R | Outer "C" Channel Reinforcement - 120,000 PSI | \$1,160.00 | \$1,024.00 |





Randall Reed's Planet Ford 635 | 3601 S. Shiloh Rd. Garland Texas | 750414015

2024 F-750 Diesel Crew Cab Base (W7D)

Price Level: 415

| Available | Options (co | ont'd) | | |
|-----------|--|--|---------------------------------------|--------------------|
| Selected | Code | Description | MSRP | Invoice |
| | 29.84 SM; 3,580,8 | 800 RBM. Heat treated alloy steel; 10.813" x 3.892" x 0.312 | "; (274.6 mm x 98.9 mm x | 8.0 mm). |
| | 532 Includes: | Frame Extension, Front - Integral 20" In Front of Grille | \$490.00 | \$433.00 |
| | - Grille, Fixed - Bla - Bumper, Front - | ack/Gray Delete - Also Deletes Mounting Brackets | | |
| | 765 | Bumper, Front - Full Width, Chrome Plated Steel - (Included in (90E) Exterior Appearance Group) | \$490.00 | \$433.00 |
| | 767 Dark shadow gray | Bumper, Front - Swept Back, Painted Steel | \$345.00 | \$305.00 |
| | 76X | Bumper, Front - Delete - Also Deletes Mounting Brackets | -\$135.00 | -\$119.00 |
| | 76F | 3" Front Bumper Extension | \$175.00 | \$155.00 |
| | 76Y | Tow Hooks - Delete | -\$70.00 | -\$61.00 |
| | 18D | Special Rating GVWR - Limited to 25,999 lb. GVWR | \$120.00 | \$106.00 |
| | Only available | to GAWR combinations that EXCEED 26,000 lb | os. | |
| | 18G | Special De-Rating GVWR - Limited to 33,000 lb. GVWR | \$120.00 | \$106.00 |
| | • | to GAWR combinations that EXCEED 33,000 lb | os. | |
| | 19D Factory pre-drilled conversion. | Frame Rail Drill #3 If holes in frame rails to support aftermarket install of Hydrau | \$50.00 ulic pump system for EZ-TI | \$44.00 RAC 4x4 |



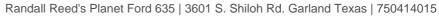
11/01/2022

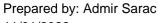
Randall Reed's Planet Ford 635 | 3601 S. Shiloh Rd. Garland Texas | 750414015

2024 F-750 Diesel Crew Cab Base (W7D)

Price Level: 415

| Available O Selected | ptions (co Code | nt'd) Description | MSRP | Invoice |
|----------------------|--|--|--|------------------|
| | | • | | \$44.00 |
| | 19E Factory pre-drilled | Frame Rail Drill #2 I holes in frame rails to support aftermarket install of trans | \$50.00 fer case brackets for a Merit | • |
| | 86C | Chrome Grille Surround - (Included in (90E) Exterior Appearance Group) | \$245.00 | \$216.00 |
| | 86B | Grille, Fixed - Black/Gray | \$125.00 | \$111.00 |
| Exhaust | | | | |
| \checkmark | 91G | Under Cab, Right Side Outlet, Switchback-Style | STD | STD |
| | Single, horizontal | muffler, right side, under cab, outside of frame rail with rea | ar discharge. | |
| | 91B | Back of Cab, Right Side Outlet, Torpedo-Style | N/C | N/C |
| | Single, horizontal | muffler/pipe, inline, right side exhaust with underbody exit | , in front of axle. | |
| | 91D | Under Cab, Vertical Outlet, Right Side, Switchback-Style - Intrudes 2" into clean CA | \$715.00 | \$631.00 |
| | WARNING! The | e selection of this Exhaust could reduce the av | vailable CA dimension. | |
| | Single, horizontal heat shield and tu | muffler, right side under cab outside of frame rail with vert rnout exit. | tical exhaust passenger side | rear corner with |
| Fuel Tanks | | | | |
| \checkmark | 65E | Fuel Tank - LH 65 Gallon Rectangular - Aluminum | STD | STD |
| | 65F | Fuel Tank - 115 Gallon Rectangular - Aluminum - LH 65-gal, RH 50-gal | \$915.00 | \$807.00 |





2024 F-750 Diesel Crew Cab Base (W7D)

Price Level: 415

| Options (con | t'd) | | |
|-----------------------------|---|--|--|
| Code | Description | MSRP | Invoice |
| STDALT | Extra Heavy Duty Alternator - 12-Volt, 200 Amp Denso SC5 | STD | STD |
| 17A | Extra Heavy Duty Alternator - 12-Volt, 240 Amps | \$410.00 | \$362.00 |
| 17D | Dual Heavy Duty Alternators - 357 Amp Capacity - 200 & 157 amp Denso SC5/SC2 | \$855.00 | \$754.00 |
| 55M | Jump Start Stud - Remote Mounted | \$90.00 | \$80.00 |
| STDBAT 12Volt, Motorcraft. | Battery - Two 750 CCA, 1500 Total, Includes Steel Battery Box | STD | STD |
| 63B 12Volt, Motorcraft. | Battery - Two 900 CCA, 1800 Total, Includes Steel Battery Box | \$60.00 | \$53.00 |
| 63D 12Volt, Motorcraft. | Battery - Three 900 CCA, 2700 Total, Includes Steel Battery Box | \$250.00 | \$221.00 |
| 63Y | Battery - Temporary Mount for Truck Chassis | \$235.00 | \$208.00 |
| 164 | Roof Marker/Clearance Lights - Clear Lenses, 5 Lights (Replaces Standard Amber Lenses) | \$30.00 | \$27.00 |
| | Code STDALT 17A 17D 55M STDBAT 12Volt, Motorcraft. 63B 12Volt, Motorcraft. 63D 12Volt, Motorcraft. | STDALT Extra Heavy Duty Alternator - 12-Volt, 200 Amp Denso SC5 17A Extra Heavy Duty Alternator - 12-Volt, 240 Amps 17D Dual Heavy Duty Alternators - 357 Amp Capacity - 200 & 157 amp Denso SC5/SC2 55M Jump Start Stud - Remote Mounted STDBAT Battery - Two 750 CCA, 1500 Total, Includes Steel Battery Box 12 Volt, Motorcraft. 63B Battery - Two 900 CCA, 1800 Total, Includes Steel Battery Box 12 Volt, Motorcraft. 63D Battery - Three 900 CCA, 2700 Total, Includes Steel Battery Box 12 Volt, Motorcraft. 63Y Battery - Temporary Mount for Truck Chassis 164 Roof Marker/Clearance Lights - Clear Lenses, 5 Lights (Replaces Standard Amber | Code Description MSRP STDALT Extra Heavy Duty Alternator - 12-Volt, 200 Amp Denso SC5 STD 17A Extra Heavy Duty Alternator - 12-Volt, 240 Amps \$410.00 17D Dual Heavy Duty Alternators - 357 Amp Capacity - 200 & 157 amp Denso SC5/SC2 \$855.00 55M Jump Start Stud - Remote Mounted \$90.00 STDBAT Battery - Two 750 CCA, 1500 Total, Includes Steel Battery Box STD 12Volt, Motorcraft. \$60.00 63B Battery - Two 900 CCA, 1800 Total, Includes Steel Battery Box \$60.00 12Volt, Motorcraft. \$250.00 63D Battery - Three 900 CCA, 2700 Total, Includes Steel Battery Box \$250.00 12Volt, Motorcraft. \$335.00 63Y Battery - Temporary Mount for Truck Chassis \$30.00 164 Roof Marker/Clearance Lights - Clear Lenses, 5 Lights (Replaces Standard Amber \$30.00 |



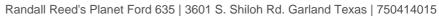
11/01/2022

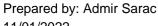
Randall Reed's Planet Ford 635 | 3601 S. Shiloh Rd. Garland Texas | 750414015

2024 F-750 Diesel Crew Cab Base (W7D)

Price Level: 415

| | MODE | ont'd) | Available Options (co | |
|----------------------|--------------------------------|--|---|----------|
| Invoice | MSRP | Description | Code | Selected |
| N/C | N/C | Roof Marker/Clearance Lights - Delete | 16X | |
| | | plications that receive modified roof coverings. | For Airport or App | |
| \$119.00 | \$135.00 | Body Builder Wiring - At End of Frame, Combined - (ILO Standard - Back of Cab | 59C | |
| os, back up lamps. | ombined right/stop, stop lamp | Combined) connectors for 2 ground circuits, with combined left/stop, co dditional pass through wires to cab. | Includes sealed c Also includes 2 ad | |
| \$61.00 | \$70.00 | Body Builder Wiring - At Back of Cab, Separate - (ILO Standard - Back of Cab Combined) | 59D | |
| nps. Also includes 2 | parate right/stop, back up lar | connectors for 2 ground circuits, with separate left/stop, separate wires to cab. | Includes sealed c additional pass th | |
| \$119.00 | \$135.00 | Body Builder Wiring - At End of Frame, Separate - (ILO Standard - Back of Cab Combined) | 59E | |
| nps. Also includes 2 | parate right/stop, back up lar | connectors for 2 ground circuits, with separate left/stop, separough wires to cab. | | |
| \$97.00 | \$110.00 | Back-Up Alarm - Electric, 102 dBA | 17M | |
| \$23.00 | \$25.00 | Daytime Running Lamps (Not Configurable) | 962 | |
| \$282.00 | \$320.00 | Upfitter Interface Module | 86M | |
| N/C | N/C ne. | Tail Light Delete n, tail and backup lights. Does not omit cable to end of fram | 55X Deletes stop, turn | |
| \$88.00 | \$100.00 | Voltmeter sage center. | 16V Available in mess | |




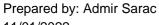


2024 F-750 Diesel Crew Cab Base (W7D)

Price Level: 415

| Price Level. 415 | | | | |
|-----------------------|-------------|--|-----------|-----------|
| Available Selected | Options (co | ont'd) Description | MSRP | Invoice |
| Seats | | | | |
| ✓ | 88A | 30/0/30 Fixed Driver & Fixed Passenger w/Consolette - Vinyl | STD | STD |
| | 88B | 30/0/30 Fixed Driver & Fixed Passenger w/Consolette - Cloth | \$125.00 | \$111.00 |
| | 881 | 30/70 Fixed Driver & Fixed 2- Passenger Bench - Vinyl | \$350.00 | \$309.00 |
| | 882 | 30/70 Fixed Driver & Fixed 2- Passenger Bench - Cloth | \$475.00 | \$420.00 |
| | 88C | 30/0/0 Fixed Driver only - Vinyl | -\$120.00 | -\$106.00 |
| | 88D | 30/0/0 Fixed Driver only - Cloth | N/C | N/C |
| | 88R | 30/0/30 Air Ride Driver (Integral Air Pump) & Fixed Passenger w/Consolette - Vinyl | \$440.00 | \$389.00 |
| | 88S | 30/0/30 Air Ride Driver (Integral Air Pump) & Fixed Passenger w/Consolette - Cloth | \$565.00 | \$498.00 |
| | 88G | 30/70 Air Ride Driver (External Air Source) & Fixed 2- Passenger Bench - Vinyl | \$395.00 | \$349.00 |
| | 88H | 30/70 Air Ride Driver (External Air Source) & Fixed 2- Passenger Bench - Cloth | \$520.00 | \$459.00 |
| | | | | |






2024 F-750 Diesel Crew Cab Base (W7D)

Price Level: 415

| Available | Options (co | ont'd) | | |
|-----------|-------------|--|----------|----------|
| Selected | Code | Description | MSRP | Invoice |
| | 88J | 30/0/30 Air Ride Driver (Integral Air Pump) & Air Ride Passenger (Integral Air Pump) w/Consolette - Vinyl | \$855.00 | \$754.00 |
| | 88K | 30/0/30 Air Ride Driver (Integral Air Pump) & Air Ride Passenger (Integral Air Pump) w/Consolette - Cloth | \$980.00 | \$865.00 |
| | 88L | 30/70 Air Ride Driver (Integral Air Pump) & Fixed 2-Passenger Bench - Vinyl | \$440.00 | \$389.00 |
| | 88M | 30/70 Air Ride Driver (Integral Air Pump) & Fixed 2-Passenger Bench - Cloth | \$565.00 | \$498.00 |
| | 88T | 30/0/0 Air Ride Driver Only (External Air Source) - Vinyl | \$275.00 | \$243.00 |
| | 88U | 30/0/0 Air Ride Driver Only (External Air Source) - Cloth | \$400.00 | \$353.00 |
| | 88N | 30/0/30 Air Ride Driver (External Air Source) & Fixed Passenger w/Consolette - Vinyl | \$395.00 | \$349.00 |
| | 88P | 30/0/30 Air Ride Driver (External Air Source) & Fixed Passenger w/Consolette - Cloth | \$520.00 | \$459.00 |
| | 88E | 30/0/30 Air Ride Driver (External Air Source) & Air Ride Passenger (External Air Source) w/Consolette - Vinyl | \$810.00 | \$715.00 |





Randall Reed's Planet Ford 635 | 3601 S. Shiloh Rd. Garland Texas | 750414015

2024 F-750 Diesel Crew Cab Base (W7D)

Price Level: 415

| | | MSRP | Invoice |
|--|--|---|-----------|
| | | | |
| 88F | 30/0/30 Air Ride Driver (External Air Source) & Air Ride Passenger (External Air Source) w/Consolette - Cloth | \$935.00 | \$825.00 |
| 88W | 30/0/0 Air Ride Driver Only (Integral Air Pump) - Vinyl | \$315.00 | \$278.00 |
| 88X | 30/0/0 Air Ride Driver Only (Integral Air Pump) - Cloth | \$440.00 | \$389.00 |
| 88Y | 40/20/40 Fixed Driver & Fixed Passenger w/Unique 20% Fold- Down Console - Vinyl | \$420.00 | \$370.00 |
| 88Z | 40/20/40 Fixed Driver & Fixed Passenger w/Unique 20% Fold- Down Console - Cloth | \$545.00 | \$481.00 |
| 87C Trim will match se | 60/40 Rear Bench Seat w/Flip- Up Cushion and Fold-Down Back elected driver seat material. | STD | STD |
| 87X | Rear Bench - Delete | -\$120.00 | -\$106.00 |
| | | | |
| - Wheel Seals, From the Wheel Seals, Record - Manual Regen In Engine Exhaust - Extra Heavy Dut | ont - Oil lubricated, SKF ScotSeal PlusXL Seals ear - Oil lubricated, SKF ScotSeal PlusXL Seals nitiation - Driver Interface in Message Center Brake ty Alternator - 12-Volt, 200 Amp Denso SC5 | N/C | N/C |
| | 88F 88W 88W 88X 88X 88Y 87C Trim will match see Seals, From the Seals, From the Wheel Seals, From the W | 88F 30/0/30 Air Ride Driver (External Air Source) & Air Ride Passenger (External Air Source) w/Consolette - Cloth 88W 30/0/0 Air Ride Driver Only (Integral Air Pump) - Vinyl 88X 30/0/0 Air Ride Driver Only (Integral Air Pump) - Cloth 88Y 40/20/40 Fixed Driver & Fixed Passenger w/Unique 20% Fold- Down Console - Vinyl 88Z 40/20/40 Fixed Driver & Fixed Passenger w/Unique 20% Fold- Down Console - Cloth 87C 60/40 Rear Bench Seat w/Flip- Up Cushion and Fold-Down Back Trim will match selected driver seat material. 87X Rear Bench - Delete | Sase |



11/01/2022

Randall Reed's Planet Ford 635 | 3601 S. Shiloh Rd. Garland Texas | 750414015

2024 F-750 Diesel Crew Cab Base (W7D)

17W

Price Level: 415

Available Options (cont'd)

Selected Code **Description MSRP** Invoice - Lights - Roof Marker/Clearance - Amber Lenses, 5 Lights - Tow Hooks, Front (2) - Frame-Mounted, Painted Black - Four Body Builder Switches - Mounted in Center Instrument Panel With connector access located in engine compartment. Amperages vary by switch: 10, 15, 25, 25. - Floor Covering - Black Vinyl - Intelligent Oil Life Monitor - Steering Column - Tilt / Telescoping - Steering Wheel - Black PVC w/Integral Cruise Control Switches, includes Audio Controls - Body Builder Wiring - At Back of Cab, Combined Includes sealed connectors for 2 ground circuits, with combined left/stop, combined right/stop, park lamps, back up lamps. Also includes 2 additional pass through wires to cab. \$1,410.00 \$1,244.00 87H Driver Assist Technology Package. Hydraulic Brake Includes Autonomous Emergency Braking, Forward Collision Warning, Lane Departure Warning and Auto High Beam Control. Enhanced Cluster w/High-Level 8-Inch Display Electronic speedometer (MPH/KPH), includes oil pressure, coolant temperature, DEF gauge, fuel gauge, tachometer, and indicator lights. Also included is enhanced 3-button Message Center with odometer, trip odometer, distance to empty for fuel, average fuel economy, hour meter and warning messages. Transmission temperature in message center. \$3,050.00 \$2,692.00 87A **Driver Assist Technology** Package (w/Bendix Wingman Advanced). Air Brake Includes Autonomous Emergency Braking, Forward Collision Warning, Lane Departure Warning, Adaptive Cruise Control and Auto High Beam Control. Includes: - Enhanced Cluster w/High-Level 8-Inch Display Electronic speedometer (MPH/KPH), includes oil pressure, coolant temperature, DEF gauge, fuel gauge, tachometer, and indicator lights. Also included is enhanced 3-button Message Center with odometer, trip odometer, distance to empty for fuel, average fuel economy, hour meter and warning messages. Transmission temperature in message center. \$510.00 \$450.00 61M Rear View Camera w/Mirror Display Rear view mirror video with full length display included in kit. To be installed by Upfitter. \$830.00 \$733.00 90A Appearance Group Includes front-mounted overhead console with dual sunglass bins and integral front map reading lights. - Chrome Trimmed Air Registers w/Positive Shut-Off - 60/40 Rear Bench Seat w/Flip-Up Cushion and Fold-Down Back Trim will match selected driver seat material. - Power Equipment Group - (Included in (90A) Appearance Group)

Prices and content availability as shown are subject to change and should be treated as estimates only. Actual base vehicle, package and option pricing may vary from this estimate because of special local pricing, availability or pricing adjustments not reflected in the dealer's computer system. See salesperson for the most current information.

Wi-Fi 4G LTE Hotspot Delete

Includes power front side windows, power rear side windows, power door locks and door trim panel.

-\$17.00

-\$20.00




11/01/2022

Randall Reed's Planet Ford 635 | 3601 S. Shiloh Rd. Garland Texas | 750414015

2024 F-750 Diesel Crew Cab Base (W7D)

Price Level: 415

| Available | Options (co | ont'd) | | |
|-----------|-----------------------------|--|---|---------------------|
| Selected | Code | Description | MSRP | Invoice |
| | 92J | Enhanced Cluster w/High-Level 8-Inch Display | \$235.00 | \$208.00 |
| | indicator lights. A | ometer (MPH/KPH), includes oil pressure, coolant tempera: lso included is enhanced 3-button Message Center with od economy, hour meter and warning messages. Transmissio | lometer, trip odometer, dista | nce to empty for |
| | 90P | Power Equipment Group - (Included in (90A) Appearance Group) | \$470.00 | \$414.00 |
| | Includes power fr | ont side windows, power rear side windows, power door lo | cks and door trim panel. | |
| | 57N Includes fresh air | Air Conditioning Delete heater and defroster only. | -\$100.00 | -\$88.00 |
| | 86H | Rapid-Heat Supplemental Cab Heater | \$610.00 | \$538.00 |
| | Required with Hampshire, No | Alaska, Colorado, Idaho, Iowa, Maine, Michigan w York, North Dakota, South Dakota, Vermont | n, Minnesota, Montana , Wisconsin, Wyoming | a, New |
| | 96C | Pull Out Cup Holder For Two Cups - Instrument Panel Mounted | \$30.00 | \$27.00 |
| | 55P | 110 A/C Outlet - in Lower Center Finish Panel | \$100.00 | \$88.00 |
| | 214 | 4 Speaker Option for 588 Radio | \$30.00 | \$27.00 |
| | 58P | Radio Prep Package | N/C | N/C |
| | 301 | | ng. 2 speakers, antenna, rad | dio instrument pane |
| | Deletes radio and | d dash-mounted aux input jack. Includes radio/speaker wirii nounted aux audio input jack instrument panel cover. | .g, z opounore, amerina, ras | |
| | Deletes radio and | | -\$60.00 | -\$53.00 |



11/01/2022

2024 F-750 Diesel Crew Cab Base (W7D)

Price Level: 415

| Available | Options (co | ont'd) | | |
|--------------|------------------|--|---------------------------------|------------------------|
| Selected | Code | Description | MSRP | Invoice |
| \checkmark | 588 | Radio: AM/FM Stereo w/2 Speakers, USB input, Clock Display and Bluetooth | STD | STD |
| | 85B | Keyed Alike - Not Available with Anti-Theft System, Requires Multiple-Unit Order | \$45.00 | \$40.00 |
| | 85L | Keyed Alike - Option 1 - Not Available with Anti-Theft System, Requires Multiple-Unit Order | \$45.00 | \$40.00 |
| | 85M | Keyed Alike - Option 2 - Not Available with Anti-Theft System, Requires Multiple-Unit Order | \$45.00 | \$40.00 |
| | 85N | Keyed Alike - Option 3 - Not Available with Anti-Theft System, Requires Multiple-Unit Order | \$45.00 | \$40.00 |
| | 85P | Keyed Alike - Option 4 - Not Available with Anti-Theft System, Requires Multiple-Unit Order | \$45.00 | \$40.00 |
| | programmed to th | SecuriLock Passive Anti-Theft System Passive Anti-Theft System is designed to help prevent the ne vehicle, is used. It helps protect against drive-away the led ignition key features billions of possible codes to start to te start systems. | ft through an electronically co | oded ignition key, its |
| | 90M | Interior Rear View Mirror | \$75.00 | \$67.00 |



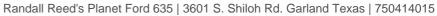
11/01/2022


Randall Reed's Planet Ford 635 | 3601 S. Shiloh Rd. Garland Texas | 750414015

2024 F-750 Diesel Crew Cab Base (W7D)

Price Level: 415

| Available C | Options (co | ont'd) | | |
|--------------|-------------------------|--|--------------------------------|----------|
| Selected | Code | Description | MSRP | Invoice |
| Cab Exterior | | | | |
| | - Chromed Fende | Exterior Appearance Group - Full Width, Chrome Plated Steel - (Included in (90E) Exterer Badge Surround - (Included in (90E) Exterior Appearance Group) | \$730.00 ior Appearance Group) | \$645.00 |
| | 85K | Remote Keyless Entry w/2 Key Fobs | \$195.00 | \$172.00 |
| | 94T | Tamper-Proof Odometer | \$30.00 | \$27.00 |
| | 59A | Horn, Air - Black, Single Trumpet | \$90.00 | \$80.00 |
| | Air soleriola oper | ated, chassis mounted on rail back of bumper. | | |
| \checkmark | 54H Integral spot mirr | Mirrors, Dual - Rectangular, XL2020 - 96" Width For, sail type, manual fold, solid black finish. | STD | STD |
| | 54M | Mirrors, Dual - Heated Rectangular, XL2020 - 96" Width or, sail type, manual fold, solid black finish. | \$85.00 | \$75.00 |
| | integral spot min | or, san type, manuariolu, soliu biack iiriisii. | | |
| | 54P | Mirrors, Dual - Heated & Motorized Rectangular, XL2020 - 96" Width | \$245.00 | \$216.00 |
| | Integral spot mirr | ror, sail type, solid black finish. | | |
| | 54B | Mirrors, Dual - Rectangular, XL2020 - 96" Width w/Chrome Cap | \$60.00 | \$53.00 |
| | Integral spot mirr | ror, sail type, manual fold. | | |
| | | | | |





2024 F-750 Diesel Crew Cab Base (W7D)

Price Level: 415

| Available | Options (co | ont'd) | | |
|-----------|---------------------|--|----------|----------|
| Selected | Code | Description | MSRP | Invoice |
| | 54N | Mirrors, Dual - Heated Rectangular, XL2020 - 96" Width w/Chrome Cap or, sail type, manual fold. | \$120.00 | \$106.00 |
| | integral spot mint | or, san type, manuariou. | | |
| | 54A | Mirrors, Dual - Heated & Motorized Rectangular, XL2020 - 96" Width w/Chrome Cap | \$305.00 | \$269.00 |
| | Integral spot mirro | or, sail type. | | |
| | 54J | Mirrors, Dual - Rectangular, XL2020 - 102" Width or, sail type, manual fold, solid black finish. | \$30.00 | \$27.00 |
| | mograf oper mine | or, can type, manda loid, cond black miles. | | |
| | 54C | Mirrors, Dual - Heated Rectangular, XL2020 - 102" Width | \$90.00 | \$80.00 |
| | Integral spot mirro | or, sail type, manual fold, solid black finish. | | |
| | 54R | Mirrors, Dual - Heated & Motorized Rectangular, XL2020 - 102" Width | \$275.00 | \$243.00 |
| | Integral spot mirro | or, sail type, solid black finish. | | |
| | 54D | Mirrors, Dual - Rectangular, XL2020 - 102" Width w/Chrome Cap | \$90.00 | \$80.00 |
| | Integral spot mirro | or, sail type, manual fold. | | |
| | 54E | Mirrors, Dual - Heated Rectangular, XL2020 - 102" Width w/Chrome Cap | \$150.00 | \$132.00 |
| | Integral spot mirro | or, sail type, manual fold. | | |
| | 54K | Mirrors, Dual - Heated & Motorized Rectangular, XL2020 - 102" Width w/Chrome Cap | \$335.00 | \$296.00 |
| | Integral spot mirro | • | | |



11/01/2022

Randall Reed's Planet Ford 635 | 3601 S. Shiloh Rd. Garland Texas | 750414015

2024 F-750 Diesel Crew Cab Base (W7D)

Price Level: 415

| | Options (co | | | |
|-----------|---------------------------------|---|--|---------------|
| Selected | Code | Description | MSRP | Invoice |
| | 54F | Mirrors, Trailer Tow, Powered - Sail Mount - w/Power Telescoping & Power Folding | \$365.00 | \$322.00 |
| | Includes power h mounted. | neated glass, heated convex spotter and integrated clearan | ce lights/turn signals. Heat o | controls dash |
| | 63F | Aux Spot Mirrors - Front Fender Mounted - (2) Driver Side and Passenger Side | \$225.00 | \$199.00 |
| | 63G | Aux Spot Mirror - Front Fender Mounted - (1) Passenger Side Only | \$120.00 | \$106.00 |
| | 165 | Mud Flap Holder Without Flaps | \$95.00 | \$84.00 |
| | 166 | Mud Flap Holder With Flaps | \$155.00 | \$137.00 |
| Ship-Thru | | | | |
| | 21A | Pre-Delivery Inspection | N/C | N/C |
| | Selection requ performed. Re | ires that you also choose either (314) or (31F) quired with any final Ship-To that is not a deale | or (31V) to have the In er. | spection |
| | 314 | Ship-Thru - Manning | \$0.00 | \$10.00 |
| | MAY be select arrangements | ted w/o adding (21A). For MODIFICATIONS Of directly with Manning (please use CVT Resour | NLY, Dealer must mak ces for add. Info). | е |
| | 31F | Ship-Thru - NFS National Fleet Services | N/C | N/C |
| | MAY be select arrangements | ted w/o adding (21A). For MODIFICATIONS Of directly with NFS (please use CVT Resources | NLY, Dealer must mak for add. Info). | е |
| | _ | | | |

Miscellaneous



11/01/2022

Randall Reed's Planet Ford 635 | 3601 S. Shiloh Rd. Garland Texas | 750414015

2024 F-750 Diesel Crew Cab Base (W7D)

| Price Level: 415 | | | | |
|------------------|---|--|---|---|
| Available | Options (co | nt'd) | | |
| Selected | Code | Description | MSRP | Invoice |
| \checkmark | PAINT | Paint Type - Environmentally Friendly, "3 - Wet System" | STD | STD |
| | 79V | COV Required | N/C | N/C |
| | Send a paper C or MI. | Certificate of Origin for a Vehicle (COV) for the | ose states that file elec | tronically - CA |
| \checkmark | L23 | Raw Material Surcharge | \$0.00 | \$600.00 |
| Fleet Options | 3 | | | |
| | 19A | Ambulance Prep Pkg w/Special Emissions | \$1,285.00 | \$1,134.00 |
| | REQUIRES val | id FIN code. | | |
| | certification by a fi if equipped with th urges ambulance Body Builders Lay EPA Special Eme. NOTE 1: Stational calibration signific operator command Emergency Vehic of Regulations allo Includes: - Dual Heavy Duty | cial Emergency Vehicle Emissions. Incomplete vehicle prinal stage manufacturer. Ford vehicles are suitable for prinal stage manufacturer. Ford vehicles are suitable for prine Ford Ambulance Prep Package with EPA Special Emergency Ambulance Prep Package with EPA Special Emergency Vehicle Emissions to produce an ambulance with ry Elevated Idle Control (SEIC) has been integrated into analy reduces the possibility of depower mode when in standed regen down to 30% of DPF filter full, instead of 100% lee, an Ambulance or Fire Truck per 40 CFR 86.1803.01 in the sale of Federally certified emergency vehicles of Alternators - 357 Amp Capacity - 200 & 157 amp Denson 200 CCA, 2700 Total, Includes Steel Battery Box | oducing ambulances with sprgency Vehicle Emissions. In a Incomplete Vehicle Manua hicle without the Ford Ambul special emissions voids the the engine control module. Nationary PTO operation. NOTE 4: Must meet the do not the Federal Register. NOTE in California. | ecial emissions only n addition, Ford I and the Ford Truck ance Package with Ford warranty. NOTE 2: Engine DTE 3: Allows efinition of an |
| | 12Volt, Motorcra | | | |
| | 19F | Fire/Rescue Prep Pkg w/EPA | \$1,285.00 | \$1,134.00 |
| | | Special Emissions | | |
| | REQUIRES val | | | |
| | certification by a fi the Ford Incomple Stationary Elevate significantly reduc regen down to 30! Ambulance or Fire for the sale of Fed Includes: - Dual Heavy Duty | inal Emergency Vehicle Emissions. Incomplete vehicle prinal stage manufacturer. Ford urges Fire/Rescue Vehicle vehicle Manual and the Ford Truck Body Builders Labete Vehicle Control (SEIC) has been integrated into the engines the possibility of depower mode when in stationary Piper of DPF filter full, instead of 100%. NOTE 4: Must meet a Truck per 40 CFR 86.1803.01 in the Federal Register. I derally certified emergency vehicles in California. Alternators - 357 Amp Capacity - 200 & 157 amp Dense 200 CCA, 2700 Total, Includes Steel Battery Box fit. | manufacturers to follow the rout Book (and pertinent supe e control module. NOTE 2: E TO operation. NOTE 3: Oper the definition of an Emerger NOTE 5: California Code of I | recommendations of plements). NOTE 1: Engine calibration rator commanded ncy Vehicle, an |
| | 19B | Beverage Delivery Package | \$60.00 | \$53.00 |



11/01/2022

Randall Reed's Planet Ford 635 | 3601 S. Shiloh Rd. Garland Texas | 750414015

2024 F-750 Diesel Crew Cab Base (W7D)

Price Level: 415

| Available C Selected | Code | Description | MSRP | Invoice |
|-------------------------|--|---|------------------------------------|-----------------------|
| Selected | Includes body buil | der wiring at back of cab at frame, sealed connectors for | 2 ground circuits, with comb | pined left/stop, |
| | combined right/sto feet additional len | pp, stop lamps, park lamps, back up lamps, also includes gth to accommodate drop frame beverage body application | 2 additional pass through w on. | ires to cab with 6 |
| | B4A | Net Invoice Fleet Option | \$0.00 | \$7.00 |
| | 56A | CPA Fleet Incentive | N/C | N/C |
| | 56B | Commercial Repurchase | N/C | N/C |
| | 56F | FRCS Long Term | N/C | N/C |
| | 56K | Long Term Fleet Incentive | \$0.00 | -\$2,750.00 |
| | 56M | National Fleet Incentive | \$0.00 | -\$2,750.00 |
| | 56Y | DDR Program | N/C | N/C |
| | 55D | Driver Assistance - FLEET SETTINGS | \$35.00 | \$31.00 |
| | Requires Valid | Code. | | |
| | assist - alert sensi | locked and cannot be changed by driver or fleet adminis tivity set to NORMAL, distance indication is set to ON, ac ng set to ON, sensitivity set to NORMAL, auto lamp delay to ON. | tive braking set to ON, pre o | collision warning set |
| | 87S | Fleet Safety Kit | N/A | N/A |
| | Late availability | <i>.</i> . | | |
| | Includes 5 lb fire e not installed at pla | extinguisher class A, B and C with mounting brackets, tria int). | ngle reflector and vehicle fu | se kit (shipped loose |
| VSO Options | | | | |
| | SP101 | VSO - Monotone Special Paint (Minimum Quantity 3) | N/A | N/A |



11/01/2022

Randall Reed's Planet Ford 635 | 3601 S. Shiloh Rd. Garland Texas | 750414015

2024 F-750 Diesel Crew Cab Base (W7D)

Price Level: 415

| Available Options (cont'd | Available | • Options | (cont'd |
|---------------------------|-----------|-----------|---------|
|---------------------------|-----------|-----------|---------|

| Selected | Code | Description | MSRP | Invoice |
|----------|------|-------------------------------|------|---------|
| | SPF | VSO - Special Paint | N/A | N/A |
| | | Formulation (Minimum Quantity | | |
| | | 3) | | |
| | | | | |



Prepared by: Admir Sarac 11/01/2022

2024 F-750 Diesel Crew Cab Base (W7D)

| Price Level: 415 | | | | |
|---|---|--|--|--|
| Major Equipment | As Configured Vehicle MSRP | | | |
| (Based on selected options, shown at right) | | STANDARD VEHICLE PRICE \$84,020.00 | | |
| 10-speed automatic | | Preferred Equipment Package 600A N/C | | |
| * Side assist steps | * White front wheels | 6.7L Power Stroke V8 Turbo Diesel - 270 HP @ 2400 RPM STD | | |
| * White rear wheels | * Steel rear wheels | | | |
| * Disc rear wheel | * 22.5 x 8.25-inch front and dual rear wheels | 50-State Emissions N/C | | |
| * Front tires LT load rating: G | English measure truck 279/82R22.5 AS BSW front and rear tires | Ford TorqShift HD 10-Speed Automatic - Double Overdrive, with PTO Provision | | |
| * Overdrive transmission | * Lock-up transmission | Wheels, Front 22.5x8.25 White Powder Coated Steel, 10-Hole STD | | |
| * Transmission electronic control | * PTO transmission provision | | | |
| * Alternator Amps: 200A | * Aluminized steel single exhaust | Tires, Front Two 11R22.5G Goodyear Fuel Max RSA (497 | | |
| * Low-speed ABS traction control | * Battery rating: 1500CCA | rev/mile) STD | | |
| * Dual lead acid battery | * Battery run down protection | Wheels, Rear 22.5x8.25 White Powder Coated Steel, 10-Hole | | |
| * Fuel/water separator | Auxiliary power take-off | | | |
| * Engine retarder system | Steering wheel mounted audio controls | Tires, Rear Four 11R22.5G Goodyear Fuel Max RSA (497 rev/mile) STD Hydraulic Brake System - Bosch HydroMax w/Traction Control STD | | |
| * Wireless audio streaming | * AM/FM stereo radio | | | |
| * Seek scan | * Auxiliary input jack | | | |
| * External memory control | * Vehicle body length: 270" | | | |
| * Wheelbase: 182" | * Cab to axle: 72" | 10,000 lb. Cap. Non-Driving - Dana E-1002l - I-Beam Type STD | | |
| * Axle to end of frame: 49" | * Axle capacity rear: 21,000 lbs. | Taper-Leaf Springs, Parabolic - 10,000 lb. Cap STD 21,000 lb. Single Reduction - Open - Dana / Spicer 21060S STD Multi-Leaf Springs - 21,000 lb. Cap STD | | |
| * Tire/wheel capacity rear: 23,360 lbs. | * Axle capacity front: 10,000 lbs. | | | |
| * Spring rating front: 10,000 lbs. | * Standard ride suspension | | | |
| * Dual electric horn | * Trip computer | | | |
| * Manual folding door mirrors | * DRL preference setting | | | |



Prepared by: Admir Sarac 11/01/2022

2024 F-750 Diesel Crew Cab Base (W7D)

Price Level: 415

| Ma | jor | Equ | ıipı | me | nt |
|----|-----|-----|------|----|----|
| | | | | | |

- * Daytime running lights
- * Variable intermittent front windshield wipers
- * Electronic stability control system
- * Fixed rear seats
- * Split-bench rear seat
- * Fold-up rear seat cushion
- * Folding driver seat back
- * 4 driver seats way-direction
- * Bucket passenger seat
- * Low passenger seat back
- * Manual fore/aft
- * Front passenger seat armrest
- * Carpet front seatback upholstery
- * 4-wheel antilock (ABS) brakes

- * Light tinted windows
- * Speed sensitive wipers
- * Manual climate control
- * 60-40 folding rear seats
- * Front facing rear seat
- * Bucket driver seat
- * Low driver seat back
- * Manual fore/aft
- * Fixed passenger seat back
- * 4 passenger seats way-direction
- * Driver seat armrest
- * Vinyl front seat upholstery
- * Hydraulic disc brakes
- * Hill start assist

Fuel Economy







MSRP As Configured Vehicle 182" Wheelbase/72" CA/49" AF/270" OAL Single Channel - Straight 'C' 15.14 SM, 80,000 PSI STD Under Cab, Right Side Outlet, Switchback-Style STD Fuel Tank - LH 65 Gallon Rectangular - Aluminum STD 14 Gal. Single Tank Fuel Fill. Mandatory Charge Applied. Based On Tank Selection \$0.00 Extra Heavy Duty Alternator - 12-Volt, 200 Amp Denso Included Battery - Two 750 CCA, 1500 Total, Includes Steel Battery Box 30/0/30 Fixed Driver & Fixed Passenger w/Consolette -Vinyl STD 60/40 Rear Bench Seat w/Flip-Up Cushion and Fold-Down STD Radio: AM/FM Stereo w/2 Speakers, USB input, Clock Display and Bluetooth STD Mirrors, Dual - Rectangular, XL2020 - 96" Width STD Paint Type - Environmentally Friendly, "3 - Wet System" STD \$0.00 Raw Material Surcharge Bumper, Front - Black, Full Width Included Wheel Seals, Front - Oil lubricated, SKF ScotSeal PlusXL Seals Included



Prepared by: Admir Sarac 11/01/2022

2024 F-750 Diesel Crew Cab Base (W7D)

Price Level: 415

| As Configured Vehicle | MSRP |
|--|------------|
| Wheel Seals, Rear - Oil lubricated, SKF ScotSeal P Seals | |
| Manual Regen Initiation - Driver Interface in Messag Center | • |
| Engine Exhaust Brake | Included |
| Painted Grille - Plastic | Included |
| Lights - Roof Marker/Clearance - Amber Lenses, 5 Lights | Included |
| Tow Hooks, Front (2) - Frame-Mounted, Painted Black | Included |
| Four Body Builder Switches - Mounted in Center Ins Panel | |
| Floor Covering - Black Vinyl | Included |
| Intelligent Oil Life Monitor | Included |
| Steering Column - Tilt / Telescoping | Included |
| Steering Wheel - Black PVC w/Integral Cruise Controls | |
| Body Builder Wiring - At Back of Cab, Combined | Included |
| GVWR Limit: 37,000 lbs. | Included |
| SUBTOTAL \$8 | 34,020.00 |
| Destination Charge | \$2,095.00 |



11/01/2022

Randall Reed's Planet Ford 635 | 3601 S. Shiloh Rd. Garland Texas | 750414015

2024 F-750 Diesel Crew Cab Base (W7D)

Price Level: 415

As Configured Vehicle MSRP
TOTAL \$86,115.00