VOLVO

CUSTOMER PROPOSAL







TECHNICAL SPECIFICATION

VHD84F300 Daycab - 113.6" BBC

MODEL PACKAGE			DESCRIPTION
S	012147	MARKETING MODEL	VHD84F300
S	99X76X	MANUFACTURING LOCATION	VOLVO TRUCKS - ASSEMBLED IN THE USA
S	DDX15X	CHASSIS TYPE	TRUCK
S	CDX23X	MODEL SERIES	VHD / VAH MODELS - 113.6" BBC
	MBT09T	VEHICLE CERTIFICATION	EPA (ONLY) FOR VOLVO 11L / 13L DIESEL

VEHICI	E ADAPTATION	l de la companya de l	DESCRIPTION
S	114010	MARKET ADAPTATION	USA / USA TERRITORY MARKET ADAPTATION
S	36XF1X	LANGUAGE ON DECALS	ENGLISH/SPANISH LANGUAGE ON DECALS
S	38XCNX	OPERATOR'S MANUAL LANGUAGE	ENGLISH
S	125001	AREA/DOMICILE (EXHAUST)	49 STATE + CANADA / NON CALIFORNIA
S	263206	VEHICLE APPLICATION	TRUCK / ASPHALT OR DUMP BODY
S	898003	VEHICLE WARRANTY QUALIFICATION	STANDARD HEAVY DUTY WARRANTY QUALIFIED
S	259003	VEHICLE VOCATION	CONSTRUCTION SERVICE
S	260006	OPERATING CONDITIONS	ON HIGHWAY, STARTING GRADES <16%
S	QCXA1X	TOPOGRAPHY	MOSTLY FLAT, MOST GRADES <3% (EX. OHIO)
s	E1BD1X	AMBIENT TEMPERATURE UPPER LIMIT	SUMMER AMBIENT TEMPERATURES DO NOT REGULARLY EXCEED 104 DEGREE F (40 DEGREE C)
S	264001	LOADING SURFACE FACTOR	CONCRETE LOADING AND / OR UNLOADING SURFACE
S	DHX20X	OPERATING CLASS	OPERATING CLASS TWO (ON/OFF HIGHWAY)
	938001	CUSTOMER FLEET SIZE	DEALER FLEET WITH LESS THAN 25 VEHICLES IN OWN FLEET OF ANY VEHICLE BRAND

PASSIVE AND ACTIVE SAFETY		SAFETY	DESCRIPTION
	2CXD1X	CAB TYPE	300 - DAY CAB
S	43X40X	AUXILIARY DOWN VIEW MIRROR	DOWN VIEW MIRROR OVER PASSENGER DOOR
S	3MBA1X	PARK BRAKE ALARM	PARK BRAKE ALARM, SOUNDS IF BRAKE OFF AND DRIVER'S DOOR OPENED

ENGINE			DESCRIPTION
S	1018P0	ENGINE PACKAGE	VOLVO D11 325HP 2100RPM 1250 LBFT - EPA'21 EMISSION LEVEL

ENGIN	E EQUIPMENT			DESCRIPTION		
S	KWXA1X	AIR CLEANER		SINGLE STAGE AIR	CLEANER	
S	JWXD1X	AIR INTAKE		HOOD MOUNTED A	IR INTAKE	
S	H9XM1X	RADIATOR		930 SQ IN, 2 ROW	CORE RADIATOR	
S	209012	RADIATOR COOLANT	-	EXTENDED LIFE ET	HYLENE GLYCOL ANTI-FRE	EZE (RED), -34 F (-37 C)
S	208029	FAN CLUTCH PACKA	GE	ELECTRONIC VISCO	DUS CSI FAN CLUTCH	
S	NCXA5X	STARTER MOTOR		DELCO REMY 12V 3	9MTHD STARTER	
S	PJXMNX	ALTERNATOR		160 AMP DELCO RI	EMY 28SI ALTERNATOR (12	√)
S	810113	BATTERY PACKAGE		3 VOLVO 760 CCA	MAINTENANCE FREE 12V B	ATTERIES, 2280 CCA
S	L4X16X	BATTERY BOX MOUN	ITING	BATTERY BOX, LEF	T HAND SIDE, BEHIND FRO	NT FENDER
S	NQXB1X	BATTERY BOX CONF	IGURATION	BATTERY BOX - 3 C	APACITY	
S	L5XA1X	BATTERY BOX COVE	R	BASIC BATTERY BC	DX COVER	
s	428001	DIESEL EXHAUST FL	UID TANK	18.5 GALLON LEFT DEF, WEIGHING 91	,	ED (FILLED WITH 10 GALLONS OF
	230046	EXHAUST SYSTEM			ND SCR MOUNTED RIGHT STACK BACK OF CAB	HAND SIDE UNDER CAB WITH
	PRICE	LIST DATE	QUOTAT	ION	DATE	PAGE
	20	220103	SHEA2022000	1085213D	3/4/2022	2 of 12

ENGIN	E EQUIPMENT		DESCRIPTION
	232079	EXHAUST OUTLET PACKAGE	12' 6" ALUMINIZED STAINLESS STEEL SINGLE STACK
	KOXC1X	EXHAUST FEATURES	STRAIGHT END EXHAUST STACK
S	KNXC1X	EXHAUST SHIELD	ALUMINUM EXHAUST SHIELD
S	JVXH1X	PRIMARY FUEL FILTER	VOLVO DUAL ENGINE MOUNTED FUEL FILTERS WITH WATER SEPARATOR
S	MBXA1X	PRIMARY FUEL FILTER LOCATION	STANDARD FUEL FILTER LOCATION
S	J7XBDX	AUX. FUEL SYSTEM EQUIPMENT	RETURN FUEL RECIRCULATION VALVE
S	VWXCAX	COMPRESSOR	WABCO 31.8 CFM COMPRESSOR
S	J2EAAX	ENGINE BRAKE ACTIVATION	ENGINE BRAKE ACTIVATION, BASIC
S	QHXC1X	ENGINE OIL PAN	STAMPED STEEL OIL PAN (STANDARD OIL CHANGE INTERVALS)

TRANS	MISSION		DESCRIPTION
	270743	TRANSMISSION PACKAGE	EATON 13 SPEED FULLER RTLO-16913A
	RVXA1X	GEAR SHIFT CONTROL	FIXED GEAR SHIFT LEVER
S	4LDA1X	TRANSMISSION OUTPUT TORQUE	STANDARD OUTPUT TORQUE
s	779998	ALLISON INPUT AND OUTPUT PACKAGE	NO ALLISON INPUT AND OUTPUT PACKAGE
S	778998	FUEL SENSE PACKAGE	NO FUEL SENSE PACKAGE
	T2XC3X	TRANSMISSION COOLER	WATER TO OIL TRANS COOLER IN RADIATOR
S	195213	DRIVELINE - MAIN	DANA/SPICER SPL250 LITE (PROPS-L)
S	204201	DRIVELINE - INTERAXLE	DANA-SPICER SPL170XL EXTENDED LUBE SERIES
	250090	CLUTCH	EATON 15.5" 2 PLATE CERAMETALLIC ADVANTAGE SELF-ADJUST 9-SPRING, 4 PAD - 1650 LB-FT CAPACITY
	RBXA1X	CLUTCH FEATURES	LUBE LINE BETWEEN RELEASE BEARING AND BELL HOUSING

PROG	RAMMABLE FEA	ATURES	DESCRIPTION
	9KAA1X	IDLE EMISSION CERTIFICATION	IDLE EMISSION CERTIFICATION, BASIC
s	A3AAAX	ENGINE IDLE AUTOMATIC SHUTDOWN (AL)	ENGINE IDLE SHUTDOWN, ENABLE
S	EOXFLX	ENGINE IDLE SHUTDOWN TIME (AM)	IDLE SHUTDOWN TIME 5 MINUTES
s	K7XA1X	ENGINE IDLE CONTROL (CMQ)	BASIC ENGINE IDLE CONTROL
S	D3AAEX	AMBIENT TEMP MAX THRESHOLD (CMO)	MAXIMUM AMBIENT AIR TEMPERATURE OVER-RIDE, 80 DEG F (27 DEG C)
S	D2AACX	AMBIENT TEMP MIN THRESHOLD (CMN)	MINIMUM AMBIENT AIR TEMPERATURE OVER-RIDE, 45 DEG F (7 DEG C)
S	JDXD1X	CRUISE CONTROL (AG)	WITH ECO CRUISE CONTROL
s	JFXLRX	CRUISE CONTROL, MAXIMUM SPEED (AI)	MAXIMUM CRUISE, 68 MPH (110 KM/H)
S	Y3CC5X	PEDAL ROAD SPEED LIMIT SETTING (P1I16)	PEDAL ROAD SPEED LIMIT, 65 MPH (105 KM/H)
S	JCXF1X	ROAD SPEED LIMIT SETTING (P1AOC)	ROAD SPEED LIMIT, 68 MPH (110 KM/H)
S	U4AA1X	GEAR DOWN VEHICLE SPEED LIMITER (P1ALO)	GEAR DOWN VEHICLE SPEED LIMITER ENABLED
S	U5AL1X	GEAR DOWN VEHICLE SPEED LIMIT (P1AOD)	GEAR DOWN VEHICLE SPEED, 63 MPH (101 KM/H)
S	E3AAEX	CRUISE CONTROL MIN SPEED (BK)	MIN CRUISE, 30 MPH (48 KM/H)
S	E5AAEX	ENG BRAKE ENGAGE IN CRUISE (AF)	ENGAGE ENGINE BRAKE 5 MPH (8.0 KM/H) ABOVE SET CRUISE SPEED
S	X2BA1X	ROAD SPEED LIMIT CONTROL TYPE (P1I01)	WITH ECO RSL CONTROL
s	ONAA1X	OPTIMIZED FUEL ECON INDICATOR (P1LXM)	OPTIMIZED FUEL ECONOMY INDICATOR, SWEET SPOT
S	X1BA1X	ENGINE LOAD IN PTO (CMM)	30% MINIMUM ENGINE LOAD LIMIT IN PTO BEFORE ALLOW IDLE SHUTDOWN
s	W5BE1X	MAXIMUM ENGINE SPEED AT 0 MPH (P1ANA)	1400 MAXIMUM ENGINE RPM AT 0 MPH
	PRICE	LIST DATE QUOTAT	TON DATE PAGE

20220103

SHEA20220001085213D

3/4/2022

PAGE 3 of 12

PROGRAMMABLE FEATURES			DESCRIPTION
S	X4BA1X	COOLANT WARM HOLD TEMP (KBS)	COOLANT WARM HOLD TEMP ENABLED
S	R4BA1X	PRE-TRIP DIAGNOSTIC INSPECTION (JZU)	PRE-TRIP ASSISTANT
S	K5XA2X	ENGINE PROTECTION SYSTEM (P1FQT)	ENGINE PROTECTION (SHUTDOWN)
S	EXXGSX	PTO MAXIMUM ENGINE SET SPEED (AND)	PTO ENGINE MAXIMUM 700 RPM
S	EYXGSX	PTO RESUME ENGINE SET SPEED (ANE)	PTO ENGINE RESUME 700 RPM

FRON	T AXLE		DESCRIPTION
S	370403	FRONT AXLE PACKAGE	VOLVO VF14 14,600 LB FRONT SPRINGS
S	70BB1X	BRAKE REGULATION	BRAKE REGULATION, STOPPING DISTANCE 310 FT (94M)
S	782014	FRONT BRAKE PACKAGE	FRONT BRAKE BENDIX SPICER, NEXT GENERATION HEAVY DUTY, STANDARD LUBE
S	U5XA1X	FRONT BRAKE DIMENSION	16.5X5 FRONT BRAKE SIZE
S	U3XA1X	BRAKE TYPE, FRONT AXLE	CAST IRON FRONT BRAKE DRUM OUTBOARD MOUNTED
S	LQXAQX	FRONT BRAKE LINING MATERIAL	BRAKE LINING MATERIAL FRONT, BENDIX SPICER ES420
S	K2EA1X	BRAKE SHOE COATING FRONT	BRAKE SHOE COATING FRONT, BASIC
S	UDXA1X	FRONT AXLE BRAKE DUST SHIELD	FRONT BRAKE DUST SHIELDS
S	0KXI5X	HUBS, FRONT AXLE	IRON PRESET PLUS FRONT AXLE HUBS WITH SKF HUBCAPS
S	7VXB1X	FRONT AXLE LUBRICANT	SYNTHETIC FRONT AXLE LUBRICANT
S	XAXBFX	POWER STEERING GEAR	TRW THP60 INTEGRAL POWER STEERING GEAR
S	M0XB1X	STEERING SHAFT TYPE	GREASEABLE STEERING SHAFT
S	371071	FRONT SUSPENSION PACKAGE	PARABOLIC LEAF FRONT SUSPENSION
s	IRXA1X	FRONT SUSP MAINTENANCE	LUBRICATED SPRING PINS AND BUSHINGS

REAR A	XLE		DESCRIPTION
S	330684	REAR AXLE PACKAGE	MERITOR MT-40-14X4D HYPOID (HEAVY DUTY HOUSING) 40,000 LB CAPACITY
	TAXDPX	REAR AXLE RATIO	3.08 REAR AXLE RATIO
S	TUXB1X	DIFFERENTIAL LOCK	INTERAXLE DIFFERENTIAL LOCK
S	350377	REAR SUSPENSION PACKAGE	40,000 LB VOLVO T-RIDE (2-LEAF FIRM RIDE) 54" SPACING
S	YVXA1X	REAR SHOCK ABSORBER	SHOCK ABSORBERS, DRIVE AXLES
S	783022	REAR BRAKE PACKAGE	REAR BRAKE BENDIX SPICER, NEXT GENERATION HEAVY DUTY, STANDARD LUBE
S	U8XA1X	DRIVE AXLE BRAKE DIMENSION	16.5X7 REAR BRAKE SIZE
S	U4XA1X	BRAKE TYPE, DRIVE AXLE	CAST IRON DRIVE AXLE BRAKE DRUM OUTBOARD MOUNTED
S	UEXA1X	DRIVE AXLE BRAKE DUST SHIELD	REAR BRAKE DUST SHIELDS
S	MAXF1X	DRIVE AXLE BRAKE LINING MATERIAL	BRAKE LINING MATERIAL DRIVE, BENDIX SPICER ES-600
S	J8EA1X	BRAKE SHOE COATING DRIVE	BRAKE SHOE COATING DRIVE, BASIC
S	0LXI5X	HUBS, DRIVE AXLE	IRON PRESET PLUS DRIVE AXLE HUB WITH INTEGRATED SPINDLE NUT
S	7WXADX	REAR AXLE LUBRICANT	CHEVRON DELO GEAR LUBRICANT ESI SAE 80W-90 (APPROVED FOR MERITOR EXTENDED COMPONENT WARRANTY)
S	781116	PARKING BRAKE CHAMBER PACKAGE	FOUR CAM TYPE HALDEX GOLD SEAL PLUS
S	V1AB1X	REAR BRAKE CHAMBER SIZE	REAR BRAKE CHAMBER 30 / 30 SQ INCHES (SERVICE / EMERGENCY)
S	UKXA1X	CHAMBER STROKE LENGTH, DRIVE AXLE	BASIC LENGTH BRAKE CHAMBER STROKE
S	784010	DRUM BRAKE SLACK ADJUSTERS	HALDEX BRAKE ADJUSTER FRONT, REAR, AND PUSHER
S	O5BD1X	FRONT BRAKE CHAMBER SIZE	FRONT BRAKE CHAMBER 24 SQUARE INCHES (SERVICE)

QUOTATION SHEA20220001085213D **DATE** 3/4/2022 **PAGE** 4 of 12

AUXILIA	ARY AXLE		DESCRIPTION
S	335035	AUXILIARY AXLE PACKAGE	1 HENDRICKSON COMPOSILITE SC 13K STEERABLE PUSHER, AUX WHL & TIRES SUBJECT TO HEN TIRE TO GRND GUIDE
S	8NDC1X	LUBRICANTS, PUSHER AXLE	PUSHER AXLE LUBE, SYNTHETIC OIL, 75W-90
S	GYXGCX	FIRST PUSHER AXLE SPACING	48" (1220MM) AHEAD OF FWD DRIVE AXLE
S	U9XAKX	AUXILIARY AXLE BRAKE DIMENSION	15X4 AUXILIARY AXLE BRAKE SIZE
S	U6XA1X	BRAKE TYPE, AUXILIARY AXLE	CAST IRON AUXILIARY AXLE BRAKE DRUM OUTBOARD MOUNTED
S	785007	PUSHER AND TAG AXLE BRAKE PACKAGE	PUSHER BRAKE BENDIX SPICER, CAST S-CAM, STANDARD LUBE
S	Q2BE0X	BRAKE LINING MATERIAL, PUSHER	BRAKE LINING MATERIAL PUSHER, BENDIX SPICER EES- 600 (REPLACES Q2BE1X)
S	786005	PUSHER AND TAG AXLE BRAKE CHAMBER PACKAGE	PUSHER WITH HALDEX CHAMBERS
S	Q6BC1X	PUSHER BRAKE CHAMBER SIZE	PUSHER BRAKE CHAMBER 20SQ INCHES
S	8CXB1X	AUXILIARY AXLE CONTROL LOCATION	INSIDE CAB AUXILIARY AXLE CONTROL, UP/DOWN SWITCH ONLY INSIDE, AIR REGULATOR & GAUGE OUTSIDE OF CAB
S	ONXI5X	HUBS, AUXILIARY AXLE	IRON PRESET PLUS AUXILIARY AXLE HUB WITH INTEGRATED SPINDLE NUT
CHASS	IS		DESCRIPTION
S	3XB3AX	DRIVER SIDE FRONT CHASSIS CONFIGURATION	LEFT HAND BATTERY BOX - 3 CAPACITY, DEF TANK MOUNTED BEHIND BATTERY BOX (VHDF)
	3YBADX	PASSENGER SIDE FRONT CHASSIS CONFIGURATION	INTEGRATED DPF & SCR (VHDF / VAH)
	400232	WHEELBASE	232" WHEELBASE
S	402055	OVERHANG	55" OVERHANG
S	KBXB1X	FUEL TANK SHAPE, LIQUID	26" DIA CYLINDRICAL FUEL TANK
S	J8XB1X	LIQUID FUEL TANK, LEFTHAND SIDE	75 GALLON LEFT HAND FUEL TANK
s	KEXA1X	FUEL TANK MATERIAL, LIQUID	ALUMINUM FUEL TANK MATERIAL
S	HBXB1X	FUEL TANK POSITION - DIESEL	FUEL TANK POSITION 1
s	427998	HYDRAULIC OIL TANK PACKAGE	NO HYDRAULIC OIL TANK PROVIDED
S	8NAA1X	DPF COVER	DPF COVER, PAINTED STEEL
s	U6BA1X	DEF TANK COVER	PAINTED DIESEL EXHAUST FLUID TANK COVER
S	JHXA1X	FUEL LINES	NYLON FUEL LINES
s	KHXA1X	FUEL TANK STRAPS	PAINTED STEEL FUEL TANK STRAPS
S	KFXA1X	FUEL TANK CAP	NON-LOCKING FUEL TANK CAP
s	8HAA1X	AIR TANK ARRANGEMENT	AIR TANK ARRANGEMENT, BASIC
S	U2XB1X	AIR TANKS	STEEL AIR TANKS
s	VHXE5X	AIR DRYER	WABCO AIR DRYER SS - HP WITHOUT TURBO CUT OFF VALVE WITH COALESCING FILTER
S	UWXB1X	AIR TANK DRAIN VALVE	MANUAL PULL CORD ON BRAKE SYSTEM TANKS
S	403006	FRAME RAIL PACKAGE	11.81"X3.54"X.38" STRAIGHT STEEL RAILS
s	8EXB1X	INTERMEDIATE CROSSMEMBER MATERIAL	STEEL CROSSMEMBER MATERIAL
S	OAXA1X	INTERMEDIATE CROSSMEMBER CONFIGURATION	BASIC INTERMEDIATE CROSSMEMBER
S	X6XA1X	REAR FRAME TREATMENT	STRAIGHT CUT-OFF REAR CROSSMEMBER
s	4DXE3X	FRONT BUMPER	STEEL CONSTRUCTION BUMPER-THREE PIECE
S	FRXA1X	BUMPER POSITION	BUMPER MOUNTED STANDARD POSITION
s	65XB1X	FRONT FENDER EXTENSION	NO FRONT FENDER EXTENSION PROVIDED
S	4EXB1X	FRONT TOWING DEVICE	TWO FRONT TOWING DEVICES
s	Q8CH1X	CHASSIS WIRING HARNESS CASING	HEAVY DUTY MAIN CHASSIS WIRING HARNESS COVERING
S	U7CFCX	LH FUEL TANK FACE LOCATION	LH FUEL TANK FRONT FACE @ XM=4325

S L0XB1X ELECTRICAL CONNECTIONS BACK OF CAB S WLXC1X TRAILER BRAKE HAND CONTROL	TRANSPORT ADAPTATION		TION	DESCRIPTION		
S WLXC1X TRAILER BRAKE HAND CONTROL DELETE TRAILER BRAKE HAND CONTROL	S	L0XB1X		BODY BUILDER CONNECTIONS BACK OF CAB		
	S	WLXC1X TRAILER BRAKE HAND CONTROL		DELETE TRAILER BRAKE HAND CONTROL		
S 6WXA1X CENTER CONSOLE FOR BODY CONTROLS MOUNTING PLATE ONLY FOR BODY CONTROLS	S	6WXA1X		MOUNTING PLATE ONLY FOR BODY CONTROLS		
L3XA1X BODY BUILDER ELECTRICAL PREP ECU ECU				ELECTRICAL PREP KIT, BASIC, FOR BODY BUILDER - DOES NOT INCLUDE BBM ECU		

CALCULATED CODES - KAX		DESCRIPTION	DESCRIPTION		
S	9JXA1X	PROPCALC SELECTION	YES, THE ORDER MUST BE	CALCULATED	

CAB EX	TERIOR		DESCRIPTION
S	2DX30X	CAB SUSPENSION	AIR RIDE CAB SUSPENSION WITH LATERAL DAMPENERS
S	21XA1X	AUXILIARY REAR WINDOW	STANDARD REAR WINDOW
S	D2XA1X	WIPER BLADES	WIPER BLADES
S	28XC3X	FRONT GRILLE	BLACK STATIONARY FRONT GRILLE
S	0EAC1X	AIR INTAKE GRILLE, FINISH	AIR INTAKE GRILLE, BLACK
S	3FX49X	EXTERIOR SIDE VIEW MIRRORS	BLACK AERODYNAMIC MIRRORS
S	3GXC1X	EXTERIOR MIRROR FEATURES	HEATED, POWER AXIS MIRROR, BOTH SIDES
S	LZXD1X	AIR HORN	DUAL TRUMPET MOUNTED UNDER CAB

CAB II	NTERIOR		DESCRIPTION
S	540088	INTERIOR TRIM PACKAGE	FLEET - VINYL PANELS WITH METAL HEX TRIM
S	1DAF1X	SEAT MFG. AND SERIES, DRIVER	NATIONAL DRIVER SEAT
S	I5DA1X	SEAT PROFILE, DRIVER	STANDARD WIDTH DRIVER SEAT
S	520101	DRIVER SEAT	X1 WREN VINYL
S	3ZXG2X	DRIVER SEAT SUPPORT	DRIVER SEAT - AIR SUSPENDED
S	I7DA1X	SEAT COMFORT, DRIVER	DRIVER SEAT - ONE AIR ADJUSTABLE LUMBAR CHAMBER
S	1GAF1X	SEAT MFG. & SERIES, PASSENGER	NATIONAL PASSENGER SEAT
S	I6DA1X	SEAT PROFILE, PASSENGER	STANDARD WIDTH PASSENGER SEAT
S	521101	PASSENGER SEAT	X1 WREN VINYL
S	34XAAX	PASSENGER SEAT SUPPORT	PASSENGER SEAT - FIXED WITH INTEGRATED STORAGE
S	0HAA1X	SEAT SUPPORT, DUST COVER	SEAT BASE DUST COVER, DRIVER SIDE
S	K7AA1X	SAFETY BELT LENGTH	STANDARD SAFETY BELT LENGTH
S	OUXA1X	SAFETY BELT DRIVER SEAT	SAFETY BELT DRIVER SEAT, BLACK
S	OXXA1X	SAFETY BELT PASSENGER SEAT	SAFETY BELT PASSENGER SEAT, BLACK
S	4AXB1X	CLIMATE UNIT	INTEGRAL AIR CONDITIONER WITH HEATER - MANUAL CONTROLS
S	31XK2X	FLOOR MATS	FRONT FLOOR INSERTS, RUBBER
S	XRXB1X	STEERING WHEEL ADJUSTMENT	STANDARD STEERING WHEEL ADJUSTMENT
S	7BAA3X	STEERING WHEEL MATERIAL	STANDARD STEERING WHEEL COVERING
S	571020	GAUGE PACKAGE	EIGHT GAUGE INSTRUMENT CLUSTER
S	PVXA2X	AIR RESTRICTION INDICATOR	GRADUATED ARI ON FILTER
S	N8XD1X	SPEEDOMETER GRADUATION	MPH SPEEDOMETER GRADUATION

LIGHTIN	NG		DESCRIPTION
S	P8XB9X	HEADLAMPS	LED HEADLAMPS WITH SIGNATURE DRL
S	LSXG1X	DAYTIME RUNNING LAMPS	EQUIPPED WITH DAYTIME RUNNING LIGHTS

PRICELIST DATE 20220103

QUOTATION SHEA20220001085213D **DATE** 3/4/2022

LIGHT	ING		DESCRIPTION
	NEXC2X	STOP AND TAIL LIGHTS	DUAL LED WITH INTEGRAL BACKUP LIGHTS
	NPXA1X	TURN SIGNAL SWITCH	NON CANCELLING TURN SIGNAL SWITCH
AUDIC	O SYSTEM		DESCRIPTION
	590030	RADIO PACKAGE	AM / FM / MP3 RADIO
	73AJ5X	RADIO ANTENNA	SINGLE RIGHT HAND MIRROR MOUNTED RADIO ANTENNA PREP KIT
S	NOXA1X	MARKER INTERRUPTER SWITCH	MARKER INTERRUPTER SWITCH
S	5CXA1X	RADIO SPEAKERS	SPEAKERS IN DASH ONLY
MISC	CAB EQUIPMEN	Т	DESCRIPTION
S	3AXB1X	DOOR LOCKS CAB	MANUAL CAB DOOR LOCKS
s	20XA1X	KEY TYPE	BASIC UNIQUE KEY
S	8BXB1X	KEY QUANTITY PER UNIT	4 KEYS PROVIDED PER UNIT
S	W7DA5X	AUXILIARY DASH SWITCH PANEL	AUXILIARY DASH SWITCH PANEL, 10
-			······································
TIRES	AND WHEELS F	RONT	DESCRIPTION
s	093871	TIRE PACKAGE FRONT	315/80R22.5L BRIDGESTONE M870 (20000 LBS. GAWR) ON/OFF ROAD USAGE (Total for QTY = 2)
S	4WCC1X	TIRE CLASSIFICATION FRONT (CA)	GHG FRONT TIRE CLASSIFICATION, LOW ROLLING RESISTANCE
S	084562	WHEEL PACKAGE FRONT	22.5X9.00 ACCURIDE STEEL POWDER COAT WHITE 286BC 5 HAND HOLES HUB PILOTED (Total for QTY = 2)
S	907002	FRONT WHEEL AND TIRE QUANTITY	TWO WHEELS AND TIRES FRONT
TIRES	AND WHEELS F	REAR	DESCRIPTION
S	094736	TIRE PACKAGE DRIVE	11R22.5G BRIDGESTONE R268 (23360 LBS. GAWR) REGIONAL HAUL (STEER/ALL POSITION) (Total for QTY = 8)
S	4XCC1X	TIRE CLASSIFICATION REAR (CA)	GHG REAR TIRE CLASSIFICATION, LOW ROLLING RESISTANCE
S	085069	WHEEL PACKAGE DRIVE	22.5X8.25 ACCURIDE STEEL POWDER COAT WHITE 286BC 5 HAND HOLES HUB PILOTED (Total for QTY = 8)
S	908008	DRIVE WHEEL AND TIRE QUANTITY	EIGHT WHEELS AND TIRES DRIVE
TIRES	AND WHEELS A	UXILIARY	
S	095620	TIRE PACKAGE AUXILIARY AXLE	275/70R22.5J BRIDGESTONE R250ED (14000 LBS. GAWR) REGIONAL / URBAN USAGE (Total for QTY = 2)
	4YCA1X	TIRE CLASSIFICATION AUXILIARY (CA)	GHG AUXILIARY TIRE CLASSIFICATION, ADVANCED LOW ROLLING RESISTANCE
S	086069	WHEEL PACKAGE AUXILIARY AXLE	22.5X8.25 ACCURIDE STEEL POWDER COAT WHITE 286BC 5 HAND HOLES HUB PILOTED (Total for QTY = 2)
S	0EXA1X	WHEEL & TIRE MOUNTING-AUXILIARY AXLE	SINGLE WHEEL/TIRE MOUNT-AUXILIARY AXLE
S	909002	AUXILIARY AXLE WHEEL AND TIRE QUANTITY	TWO WHEELS AND TIRES AUXILIARY AXLE
MIGG		T.	DECODIPTION
MISC	TIRE EQUIPMEN	11	DESCRIPTION

MIS	MISC TIRE EQUIPMENT		DESCRIPTION
S	15XABX	TIRE INFLATION VALVE	TIRE INFLATION VALVE, STANDARD

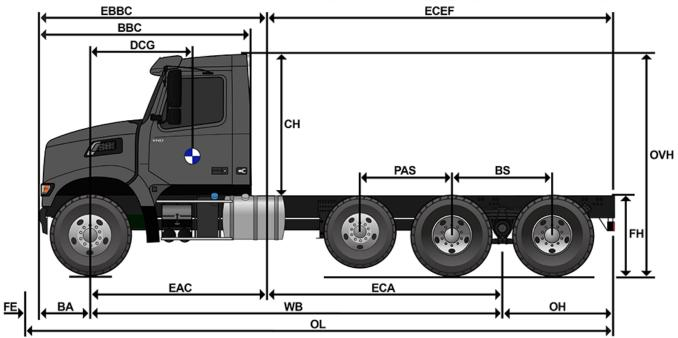
PAINT			DESCRIPTION
S	950800	CAB PAINT SCHEME	SINGLE COLOR PAINT
S	9801T4	FIRST TRUCK COLOR	GLACIER WHITE; P3029
S	MPB980	CAB COLOR	CAB SAME AS FIRST COLOR

PRICELIST DATE 20220103

QUOTATION SHEA20220001085213D **DATE** 3/4/2022 **PAGE** 7 of 12

PAINT			DESCRIPTION
S	MPD980	HOOD COLOR	HOOD SAME AS FIRST COLOR
S	MPE980	COWL COLOR	COWL SAME AS FIRST COLOR
	987998	BUMPER COLOR	UNPAINTED BUMPER / POWDER COAT / NO BUMPER COLOR PROVIDED
	996998	SUN VISOR COLOR	NO SUN VISOR COLOR PROVIDED
S	9861U1	CHASSIS COLOR	BLACK P3036
S	988401	DISC WHEEL OR RIM COLOR	STEEL DISC WHEELS - PREPAINTED WHITE, POWDER - COAT, ALUMINUM OR STYLIZED DISC - UNPAINTED
BUSIN	IESS SERVICES	;	DESCRIPTION
S	9LAA1X	PRE-DELIVERY INSPECTION	PRE-DELIVERY INSPECTION, BASIC
OUTSI	DE MODIFICAT	ION PLANNING	DESCRIPTION
S	615998	FONTAINE IN-SERVICE PLANNING CODE	NO FONTAINE IN-SERVICE PLANNING CODE
S	617998	FONTAINE BODY INSTALL CODE	NO FONTAINE BODY INSTALL
S	618998	FONTAINE AUXILIARY AXLE INSTALL CODE	NO FONTAINE AUXILIARY INSTALL
S	609998	FONTAINE LEAD TIME CODE	NO FONTAINE LEAD TIME
BASE	WARRANTY AN	D PURCHASED COVERAGES	DESCRIPTION
BASE S	WARRANTY AN 899302	D PURCHASED COVERAGES WARRANTY TYPE	DESCRIPTION HEAVY_DUTY_STANDARD_BASE_COVERAGE 12_MONTHS / 100,000_MILES
s	899302	WARRANTY TYPE VOLVO D11/D13 ENGINE EXTENDED	HEAVY_DUTY_STANDARD_BASE_COVERAGE 12_MONTHS / 100,000_MILES
s	899302 896900	WARRANTY TYPE VOLVO D11/D13 ENGINE EXTENDED COVERAGE	HEAVY_DUTY_STANDARD_BASE_COVERAGE 12_MONTHS / 100,000_MILES VOLVO D11/D13 BASE ENGINE COVERAGE - 24MTHS/250K MILES
S S	899302 896900 M8309T	WARRANTY TYPE VOLVO D11/D13 ENGINE EXTENDED COVERAGE EMISSION - SURCHARGE CUSTOM/BUNDLED PURCHASE	HEAVY_DUTY_STANDARD_BASE_COVERAGE 12_MONTHS / 100,000_MILES VOLVO D11/D13 BASE ENGINE COVERAGE - 24MTHS/250K MILES EPA (ONLY) FOR VOLVO 11L / 13L DIESEL
S S S	899302 896900 M8309T M99998	WARRANTY TYPE VOLVO D11/D13 ENGINE EXTENDED COVERAGE EMISSION - SURCHARGE CUSTOM/BUNDLED PURCHASE COVERAGE OPTIONS VEHICLE EMISSIONS COMPONENTS	HEAVY_DUTY_STANDARD_BASE_COVERAGE 12_MONTHS / 100,000_MILESVOLVO D11/D13 BASE ENGINE COVERAGE - 24MTHS/250K MILESEPA (ONLY) FOR VOLVO 11L / 13L DIESELNO CUSTOM/BUNDLED PURCHASE COVERAGE OPTIONS PROVIDEDUS & CANADA VOLVO ENGINE EQUIPPED VEHICLE EMISSIONS COMPONENTS
S S S	899302 896900 M8309T M99998 875001	WARRANTY TYPE VOLVO D11/D13 ENGINE EXTENDED COVERAGE EMISSION - SURCHARGE CUSTOM/BUNDLED PURCHASE COVERAGE OPTIONS VEHICLE EMISSIONS COMPONENTS COVERAGE	 HEAVY_DUTY_STANDARD_BASE_COVERAGE 12_MONTHS / 100,000_MILES VOLVO D11/D13 BASE ENGINE COVERAGE - 24MTHS/250K MILES EPA (ONLY) FOR VOLVO 11L / 13L DIESEL NO CUSTOM/BUNDLED PURCHASE COVERAGE OPTIONS PROVIDED US & CANADA VOLVO ENGINE EQUIPPED VEHICLE EMISSIONS COMPONENTS COVERAGE_60 MONTHS/100K_MILES 36 MTHS: EATON FULLER STANDARD DUTY WARRANTY FOR ALL MANUAL AND
S S S S	899302 896900 M8309T M99998 875001 880009	 WARRANTY TYPE VOLVO D11/D13 ENGINE EXTENDED COVERAGE EMISSION - SURCHARGE CUSTOM/BUNDLED PURCHASE COVERAGE OPTIONS VEHICLE EMISSIONS COMPONENTS COVERAGE TRANSMISSION COVERAGE 	 HEAVY_DUTY_STANDARD_BASE_COVERAGE 12_MONTHS / 100,000_MILES VOLVO D11/D13 BASE ENGINE COVERAGE - 24MTHS/250K MILES EPA (ONLY) FOR VOLVO 11L / 13L DIESEL NO CUSTOM/BUNDLED PURCHASE COVERAGE OPTIONS PROVIDED US & CANADA VOLVO ENGINE EQUIPPED VEHICLE EMISSIONS COMPONENTS COVERAGE_60 MONTHS/100K_MILES 36 MTHS: EATON FULLER STANDARD DUTY WARRANTY FOR ALL MANUAL AND AUTOMATED TRANSMISSIONS, ANY TORQUES
S S S S	899302 896900 M8309T M99998 875001 880009 685998	 WARRANTY TYPE VOLVO D11/D13 ENGINE EXTENDED COVERAGE EMISSION - SURCHARGE CUSTOM/BUNDLED PURCHASE COVERAGE OPTIONS VEHICLE EMISSIONS COMPONENTS COVERAGE TRANSMISSION COVERAGE CLUTCH COVERAGE ADDITIONAL EXTENDED CHASSIS 	 HEAVY_DUTY_STANDARD_BASE_COVERAGE 12_MONTHS / 100,000_MILES VOLVO D11/D13 BASE ENGINE COVERAGE - 24MTHS/250K MILES EPA (ONLY) FOR VOLVO 11L / 13L DIESEL NO CUSTOM/BUNDLED PURCHASE COVERAGE OPTIONS PROVIDED US & CANADA VOLVO ENGINE EQUIPPED VEHICLE EMISSIONS COMPONENTS COVERAGE_60 MONTHS/100K_MILES 36 MTHS: EATON FULLER STANDARD DUTY WARRANTY FOR ALL MANUAL AND AUTOMATED TRANSMISSIONS, ANY TORQUES NO CLUTCH COVERAGE PROVIDED
S S S S S	899302 896900 M8309T M99998 875001 880009 685998 888900	 WARRANTY TYPE VOLVO D11/D13 ENGINE EXTENDED COVERAGE EMISSION - SURCHARGE CUSTOM/BUNDLED PURCHASE COVERAGE OPTIONS VEHICLE EMISSIONS COMPONENTS COVERAGE TRANSMISSION COVERAGE CLUTCH COVERAGE ADDITIONAL EXTENDED CHASSIS TOWING COVERAGE ADDITIONAL EXTENDED ENGINE 	 HEAVY_DUTY_STANDARD_BASE_COVERAGE 12_MONTHS / 100,000_MILES VOLVO D11/D13 BASE ENGINE COVERAGE - 24MTHS/250K MILES EPA (ONLY) FOR VOLVO 11L / 13L DIESEL NO CUSTOM/BUNDLED PURCHASE COVERAGE OPTIONS PROVIDED US & CANADA VOLVO ENGINE EQUIPPED VEHICLE EMISSIONS COMPONENTS COVERAGE_60 MONTHS/100K_MILES 36 MTHS: EATON FULLER STANDARD DUTY WARRANTY FOR ALL MANUAL AND AUTOMATED TRANSMISSIONS, ANY TORQUES NO CLUTCH COVERAGE PROVIDED BASE CHASSIS TOWING COVERAGE, 90 DAY/5000 MILE/8050 KILOMETER
S S S S S S S	899302 896900 M8309T M99998 875001 880009 685998 888900 874900	 WARRANTY TYPE VOLVO D11/D13 ENGINE EXTENDED COVERAGE EMISSION - SURCHARGE CUSTOM/BUNDLED PURCHASE COVERAGE OPTIONS VEHICLE EMISSIONS COMPONENTS COVERAGE TRANSMISSION COVERAGE CLUTCH COVERAGE ADDITIONAL EXTENDED CHASSIS TOWING COVERAGE ADDITIONAL EXTENDED ENGINE TOWING COVERAGE 	 HEAVY_DUTY_STANDARD_BASE_COVERAGE 12_MONTHS / 100,000_MILES VOLVO D11/D13 BASE ENGINE COVERAGE - 24MTHS/250K MILES EPA (ONLY) FOR VOLVO 11L / 13L DIESEL NO CUSTOM/BUNDLED PURCHASE COVERAGE OPTIONS PROVIDED US & CANADA VOLVO ENGINE EQUIPPED VEHICLE EMISSIONS COMPONENTS COVERAGE_60 MONTHS/100K_MILES 36 MTHS: EATON FULLER STANDARD DUTY WARRANTY FOR ALL MANUAL AND AUTOMATED TRANSMISSIONS, ANY TORQUES NO CLUTCH COVERAGE PROVIDED BASE CHASSIS TOWING COVERAGE, 90 DAY/5000 MILE/8050 KILOMETER BASE VOLVO ENGINE TOWING COVERAGE, 24 MO/250K MILE
S S S S S S S S	899302 896900 M8309T M99998 875001 880009 685998 888900 874900 959998	 WARRANTY TYPE VOLVO D11/D13 ENGINE EXTENDED COVERAGE EMISSION - SURCHARGE CUSTOM/BUNDLED PURCHASE COVERAGE OPTIONS VEHICLE EMISSIONS COMPONENTS COVERAGE TRANSMISSION COVERAGE CLUTCH COVERAGE ADDITIONAL EXTENDED CHASSIS TOWING COVERAGE ADDITIONAL EXTENDED ENGINE TOWING COVERAGE NEW PAINT DEVELOPMENT FEE 	 HEAVY_DUTY_STANDARD_BASE_COVERAGE 12_MONTHS / 100,000_MILES VOLVO D11/D13 BASE ENGINE COVERAGE - 24MTHS/250K MILES EPA (ONLY) FOR VOLVO 11L / 13L DIESEL NO CUSTOM/BUNDLED PURCHASE COVERAGE OPTIONS PROVIDED US & CANADA VOLVO ENGINE EQUIPPED VEHICLE EMISSIONS COMPONENTS COVERAGE_60 MONTHS/100K_MILES 36 MTHS: EATON FULLER STANDARD DUTY WARRANTY FOR ALL MANUAL AND AUTOMATED TRANSMISSIONS, ANY TORQUES NO CLUTCH COVERAGE PROVIDED BASE CHASSIS TOWING COVERAGE, 90 DAY/5000 MILE/8050 KILOMETER BASE VOLVO ENGINE TOWING COVERAGE, 24 MO/250K MILE NO NEW PAINT DEVELOPMENT FEE

VEHICLE S	PECIFICATION/CALCUL	ATED PERFORMANCE SUM	IMARY	
Description	Sales Code	Dwg Ref	Length	UOM
Front Frame Extension	N/A	FE	0.0	INCHES
Bumper to Front Axle	N/A	BA	29.1	INCHES
Wheelbase	N/A	WB	232.1	INCHES
Rear Overhang	N/A	ОН	55.5	INCHES
Overall Length	N/A	OL	316.7	INCHES
Bumper to Back of Cab	N/A	BBC	113.6	INCHES
Eff. Bumper to Back of Cab	N/A	EBBC	121.6	INCHES
Eff. Cab to Rear Axle	N/A	ECA	139.6	INCHES
Eff. Front Axle to Back of Cab	N/A	EAC	92.5	INCHES
Eff. Cab to End of Frame	N/A	ECEF	195.1	INCHES
Unladen 5th Wheel Height	E5BZ1X	5W	0.0	INCHES
Unladen Frame Height	N/A	FH	42.4	INCHES
Cab Height	N/A	СН	74.3	INCHES
Overall Height	N/A	OVH	149.8	INCHES
Driver CG	N/A	DCG	64.5	INCHES
48" (1220MM) AHEAD OF FWD DRIVE AXLE	GYXGCX	PAS	48.0	INCHES
Second Front Axle Spacing		SFAS	0.0	INCHES



WheelbaseN/AWB232.1Eff. Front Axle to Back of CabN/AEAC92.575 GALLON LEFT HAND FUEL TANK / NO RIGHT HAND DIESEL TANK PROVIDEDJ8XB1X / J9XK1XFTL36.0Bumper to Back of CabN/ABBC113.6	VEHICLE SPE	CIFICATION/CALCULATED PERF	ORMANCE SUM	IMARY	
Eff. Front Axle to Back of Cab N/A EAC 92.5 75 GALLON LEFT HAND FUEL TANK / NO RIGHT HAND DIESEL TANK PROVIDED J8XB1X / J9XK1X FTL 36.0 Bumper to Back of Cab N/A BBC 113.6 Eff. Bumper to Back of Cab N/A EBBC 121.6 LEFT HAND BATTERY BOX. 3 CAPACITY, DEF TANK MOUNTED BEHIND BATTERY BOX (VHDF) 3YBADX PSCC N/A INTEGRATED DPF & SCR (VHDF / VAH) 3YBADX PSCC N/A Frame Space Front N/A FSF 1.6 Frame Space Rear N/A FSR 18.5 1 HENDRICKSON COMPOSILITE SC 13K 335035 RSB 26.0 STEERABLE PUSHER, AUX WHL & TIRES SUBJECT 335035 RSB 26.0 TO HEN TIRE TO GRND GUIDE GYXGCX PAS 48.0 HBS FUEL FSF HBS BBC FSF FUEL FSF	Description	Sales Code	Dwg Ref	Left Value(in)	Right Value(in)
75 GALLON LEFT HAND FUEL TANK / NO RIGHT HAND DIESEL TANK PROVIDED J8XB1X / J9XK1X FTL 36.0 Bumper to Back of Cab N/A BBC 113.6 Eff. Bumper to Back of Cab N/A EBBC 121.6 LEFT HAND BATTERY BOX - 3 CAPACITY, DEF TANK MOUNTED BEHIND BATTERY BOX (VHDF) 3XB3AX DSCC 75.0 INTEGRATED DPF & SCR (VHDF/VAH) 3YBADX PSCC N/A Frame Space Front N/A FSF 1.6 Frame Space Rear N/A FSR 18.5 1 HENDRICKSON COMPOSILITE SC 13K 335035 RSB 26.0 STEERABLE PUSHER, AUX WHL & TIRES SUBJECT 335035 RSB 26.0 PAS GYXGCX PAS 48.0 HBS GWXDGX HBS 27.0	Wheelbase	N/A	WB	232.1	232.1
HAND DIESEL TANK PROVIDED JBABIA / JBANIA FIL 36.0 Bumper to Back of Cab N/A BBC 113.6 Eff. Bumper to Back of Cab N/A EBBC 121.6 EFT HAND BATTERY BOX (VHDF) 3XB3AX DSCC 75.0 INTEGRATED DPF & SCR (VHDF / VAH) 3YBADX PSCC N/A Frame Space Front N/A FSF 1.6 Frame Space Rear N/A FSR 18.5 1 HENDRICKSON COMPOSILITE SC 13K 335035 RSB 26.0 STEERABLE PUSHER, AUX WHL & TIRES SUBJECT 335035 RSB 26.0 PAS GYXGCX PAS 48.0 HBS GWXDGX HBS 27.0	Eff. Front Axle to Back of Cab	N/A	EAC	92.5	92.5
Eff. Bumper to Back of Cab N/A EBBC 121.6 EFT HAND BATTERY BOX - 3 CAPACITY, DEF TANK MOUNTED BEHIND BATTERY BOX (HDF) 3XB3AX DSCC 75.0 INTEGRATED DPF & SCR (VHDF / VAH) 3YBADX PSCC N/A Frame Space Front N/A FSF 1.6 Frame Space Rear N/A FSR 18.5 1 HENDRICKSON COMPOSILITE SC 13K 335035 RSB 26.0 TO HEN TIRE TO GRND GUIDE GYXGCX PAS 48.0 HBS GYXQGX PAS 48.0 HBS GWXDGX HBS 27.0		J8XB1X / J9XK1X	FTL	36.0	0.0
EFT HAND BATTERY BOX - 3 CAPACITY, DEF TANK MOUNTED BEHIND BATTERY BOX (VHDF) 3XB3AX DSCC 75.0 INTEGRATED DPF & SCR (VHDF / VAH) 3YBADX PSCC N/A Frame Space Rear N/A FSF 1.6 1 HENDRICKSON COMPOSILITE SC 13K 335035 RSB 26.0 STEERABLE PUSHER, AUX WHL & TIRES SUBJECT 335035 RSB 26.0 PAS GYXGCX PAS 48.0 HBS GWXDGX HBS 27.0	Bumper to Back of Cab	N/A	BBC	113.6	113.6
MOUNTED BEHIND BATTERY BOX (VHDF) SABSAA DSCC 75.0 INTEGRATED DPF & SCR (VHDF / VAH) 3YBADX PSCC N/A Frame Space Front N/A FSF 1.6 Frame Space Rear N/A FSR 18.5 1 HENDRICKSON COMPOSILITE SC 13K 335035 RSB 26.0 TEERABLE PUSHER, AUX WHL & TIRES SUBJECT 335035 RSB 26.0 PAS GYXGCX PAS 48.0 HBS GWXDGX HBS 27.0	Eff. Bumper to Back of Cab	N/A	EBBC	121.6	121.6
Frame Space Front N/A FSF 1.6 Frame Space Rear N/A FSR 18.5 1 HENDRICKSON COMPOSILITE SC 13K 335035 RSB 26.0 TEERABLE PUSHER, AUX WHL & TIRES SUBJECT 335035 RSB 26.0 PAS GYXGCX PAS 48.0 HBS GWXDGX HBS 27.0		3XB3AX	DSCC	75.0	N/A
Frame Space Rear N/A FSR 18.5 1 HENDRICKSON COMPOSILITE SC 13K 335035 RSB 26.0 TEERABLE PUSHER, AUX WHL & TIRES SUBJECT 335035 RSB 26.0 PAS GYXGCX PAS 48.0 HBS GWXDGX HBS 27.0	INTEGRATED DPF & SCR (VHDF / VAH)	3YBADX	PSCC	N/A	85.4
1 HENDRICKSON COMPOSILITE SC 13K TEERABLE PUSHER, AUX WHL & TIRES SUBJECT TO HEN TIRE TO GRND GUIDE 335035 RSB 26.0 PAS GYXGCX PAS 48.0 HBS GWXDGX HBS 27.0	Frame Space Front	N/A	FSF	1.6	0.0
TEERABLE PUSHER, AUX WHL & TIRES SUBJECT TO HEN TIRE TO GRND GUIDE 335035 RSB 26.0 PAS GYXGCX PAS 48.0 HBS GWXDGX HBS 27.0	Frame Space Rear	N/A	FSR	18.5	45.7
$HBS \qquad GWXDGX \qquad HBS \qquad 27.0$ $PSCC \qquad \qquad FSF \qquad FTL \qquad FSR \qquad PAS \qquad HBS$	ERABLE PUSHER, AUX WHL & TIRES SUBJECT	335035	RSB	26.0	26.0
$FSF \rightarrow FTL \rightarrow FSR \rightarrow PAS \rightarrow HBS $		GYXGCX	PAS	48.0	48.0
$FSF \rightarrow FSR $	HBS	GWXDGX	HBS	27.0 27.0	
	BBC				
DSCC		FSF _ FSR			

Top View image is intended for illustration purposes only and is not presented to scale. Wheelbase, Axle Spacing and After frame are not shown as specified, but are a representation. Customer Adaptation (CA) options and relocated components are not represented in these images. Most CA options impact the variation of the image, thus an image may not populate. Calculations are approximate to a tolerance of ± 4 inches due to component mounting variation. Certain chassis component options are NOT represented in the Top View image, such as, but not exclusive to, Front Frame Extensions, Fuel Water Separators, Air Dryers, PTOs, Fifth Wheels, Chassis Fairings, Toolboxes, Trailer Connections. For further information on these items and their respective locations on your specification, please refer to the data sheets associated with those items in the configurator.

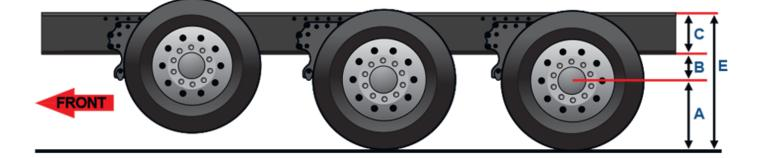
PRICELIST DATE 20220103

◄

QUOTATION SHEA20220001085213D **DATE** 3/4/2022

PAGE 10 of 12


VEHICLE SPECIFICATION/CALCULATED PERFORMANCE SUMMARY							
	F	Rear					
Description	Sales Code	Dwg Ref	Unladen	Laden	UOM		
Requested Fifth Wheel Height	E5BZ1X		0.0	0.0	INCHES		
Tire Radius	094736	Α	20.8	19.3	INCHES		
Suspension Height	350377	В	9.8	9.4	INCHES		
Frame Depth	403006	С	11.8	11.8	INCHES		
Closest Available Fifth Wheel Leg Height	N/A	D	0.0	0.0	INCHES		
Total Height	N/A	E	42.4	40.5	INCHES		



		VEHICLE SPECIFICATION/CALCULATED PERFORMANCE SUMMARY		
Sub-Category	Sales Code	Sales Code Description	Value	UOM
Front Axle	370403	VOLVO VF14 14,600 LB FRONT SPRINGS	14600	LB
Front Suspension	370403	VOLVO VF14 14,600 LB FRONT SPRINGS	14600	LB
Front Tires	093871	315/80R22.5L BRIDGESTONE M870 (20000 LBS. GAWR) ON/OFF ROAD USAGE	20000	LB
Front Wheels	084562	22.5X9.00 ACCURIDE STEEL POWDER COAT WHITE 286BC 5 HAND HOLES HUB PILOTED	20000	LB
Front GAWR			14600	LB
Pusher Axle	335035	1 HENDRICKSON COMPOSILITE SC 13K STEERABLE PUSHER, AUX WHL & TIRES SUBJECT TO HEN TIRE TO GRND GUIDE	13000	LB
Auxillary Tires	095620	275/70R22.5J BRIDGESTONE R250ED (14000 LBS. GAWR) REGIONAL / URBAN USAGE	14000	LB
AuxillaryWheels	086069	22.5X8.25 ACCURIDE STEEL POWDER COAT WHITE 286BC 5 HAND HOLES HUB PILOTED	14800	LB
Pusher GAWR			13000	LB
Rear Axle	330684	MERITOR MT-40-14X4D HYPOID (HEAVY DUTY HOUSING) 40,000 LB CAPACITY	40000	LB
Rear Suspension	350377	40,000 LB VOLVO T-RIDE (2-LEAF FIRM RIDE) 54" SPACING	40000	LB
Rear Tires	094736	11R22.5G BRIDGESTONE R268 (23360 LBS. GAWR) REGIONAL HAUL (STEER/ALL POSITION)	46720	LB
Rear Wheels	085069	22.5X8.25 ACCURIDE STEEL POWDER COAT WHITE 286BC 5 HAND HOLES HUB PILOTED	59200	LB
Rear GAWR			40000	LB
		Truck GVWR	67600	LB
Gross Combination Weight Rating			0	LB
		Tax Value GVWR (USA FET Only)	67600	LB

PAGE

12 of 12





Volvo Trucks www.volvotrucks.us | www.volvotrucks.ca