

WALK-BEHIND SCRUBBERS RANGE

1

M

L

XL



PICK THE CHASSIS



Clean in hard to reach areas with this small-footprint walk behind floor scrubber. Especially agile and quiet for congested areas.

- Up to 40,000 sqft Per Charge
- 12 / 15 Gallons
- 17 20 inch decks

Applications

- Convenience Stores
- Auto-Truck Dealers
- Fitness Centers



Additional productivity and capacity on a mid-sized walk behind scrubber. Pass easily through small doorways or elevators, with this versatile and durable platform.

- Up to 70,000 sqft Per Charge
- 16 / 16 Gallons
- 20 28 inch decks

Applications

- Education
- Healthcare



Reduce your time and labor cost to clean with this larger walk behind scrubber. Clean large areas simply and with predictable results.

- Up to 110,000 sqft Per Charge
- 19 / 19 Gallons
- 24 28 inch decks

Applications

- Healthcare
- Grocery
- Education



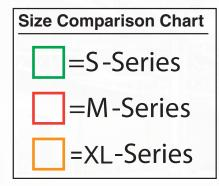
XL-Series

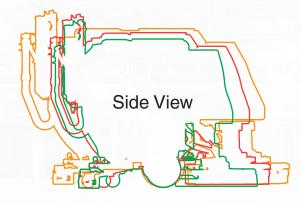
Our maximum capacity and run time built with contract cleaners and large retail shopping areas in mind. Retains manageable footprint with excellent lines of sight for all operators.

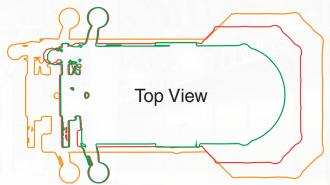
- Up to 128,000 sqft Per Charge
- 25 / 26 Gallons
- 24 32 inch decks

Applications

- Grocery
- Retail
- Airports








Specifications and features subject to change without notice.


PICK THE DECK



Disk

Benefits


- Brush / Pad Selection
- Lowest Maintenance Cost
- Improved Cleaning on Irregular Floors
- Brushes Individually Driven for Unmatched Performance



Grout

Benefits


- Ideal for grouted tile floors
- Compact for maneuverability
- Single brush simplicity
- · Suitable for rubber athletic floors



Orbital

Benefits

- Chemical Free Stripping
- Reduce Slip & Fall Potential
- 70% Reduction in Water Usage
- Consistent Results No Swirl Marks
- VCT Prep & Recoat



Cylindrical

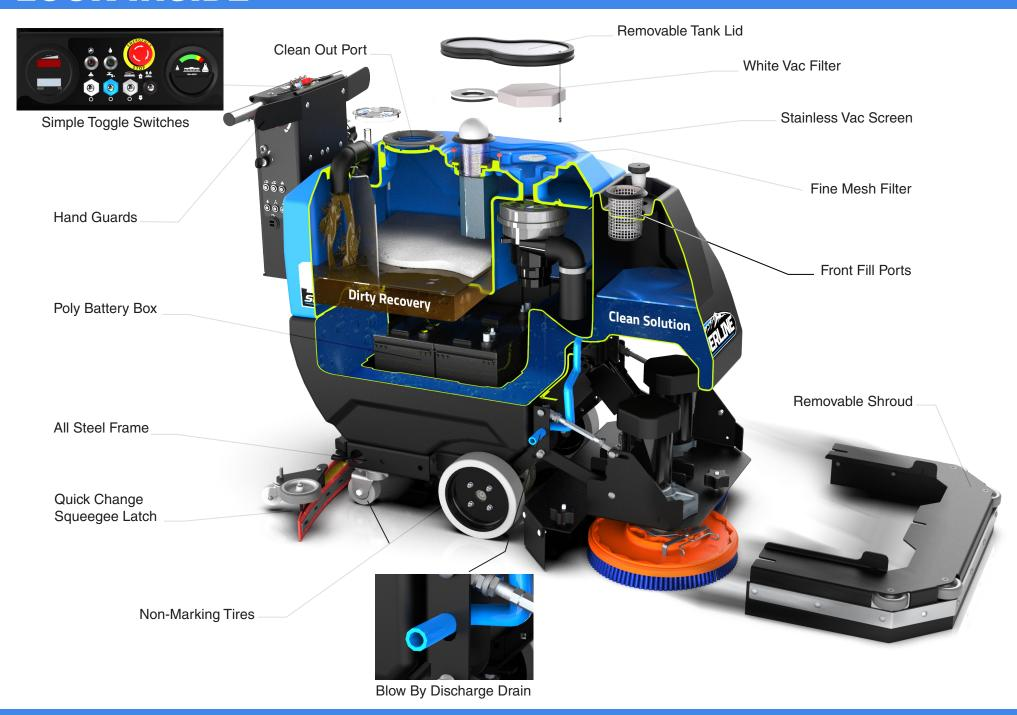
Benefits

- Eliminates Dust Mopping
- Scrub & Sweep Simultaneously*
- Superior Tile & Grout Cleaning
- Excellent on Rubber Surfaces
- Great for Indoor Track Fields


*S-Series Grout Deck will have a single brush and no hopper.



LOOK INSIDE



PICK THE OPTIONS



Drain Savers & Deluxe Fill OptionsConveniently fill the floor scrubber fresh water tank from any standard faucet with the 60 inch retractable hose.

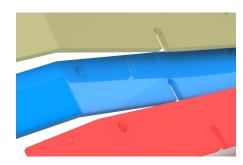


Onboard Charger

Charge anywhere in the facility with a plug and forget charger. LED Indicator lights shows state of charge and historic charge cycle data can be downloaded for review.



WET / AGM Battery Options
Choose between a variety of battery
options for optimal run and charge
times based on the application and
needs.



Squeegee Blade Variations

Different applications require different squeegee material to get the job done right.

- Gum Rubber
- Urethane
- Linatex



SPECIFICATIONS



Small S-Series

17 & 20 in **Disk Scrub Path:** 43 & 51 cm

24 in **Grout Path:** 61 cm

20 & 24 in **Orbital Path:** 51 & 61 cm

Dimensions (L×W×H): 49.5 × 22.5 × 38 in* *Dimensions listed are for the largest width deck configuration and squeegees removed from the machine 125 x 64 x 96 cm*

12 Gal Solution Tank:

45 L

15 Gal Recovery Tank:

1 Gal **Demisting Chamber:**

Run Time:

Up to 2 Hours* *Rased on continuous scrubbing run times standard

Theoretical Coverage: 40,000 sqft/charge* *Coverage is based off of ISSA 2010 Cleaning Times

Practical Coverage: 19,000 sqft/charge* *Coverage is based off of ISSA 2010 Cleaning Times 1,765 sqm/charge*



Medium M-Series

20, 26 & 28 in Disk Scrub Path: 51, 66 & 71 cm

26 in **Cylindrical Path:** 66 cm

24 & 28 in **Orbital Path:** 61 & 71 cm

Dimensions (L×W×H):

*Dimensions listed are for the largest width deck configuration and squeegees removed from the machine.

Solution Tank:

16 Gal **Recovery Tank:** 60 L

Demisting Chamber:

Run Time: *Rased on continuous scrubbing run times standard

Theoretical Coverage: *Coverage is based off of ISSA 2010 Cleaning Times

Practical Coverage: *Coverage is based off of ISSA 2010 Cleaning Times Up to 2.5 Hours*

70,000 sqft/charge* 6,503 sqm/charge*

 $53 \times 29 \times 38.5 \text{ in}^*$

135 x 74 x 98 cm*

16 Gal

1 Gal

32,000 sqft/charge* 2,972 sqm/charge*

L-Series

26 & 28 in **Disk Scrub Path:** 66 & 71 cm

26 in Cylindrical Path: 66 cm

24 & 28 in **Orbital Path:** 61 & 71 cm

Dimensions (L×W×H): $53 \times 29 \times 38.5 \text{ in}^*$ *Dimensions listed are for the largest width deck configuration and squeegees removed from the machine 135 x 74 x 98 cm*

19 Gal Solution Tank:

19 Gal Recovery Tank: 72 L

1 Gal **Demisting Chamber:**

Run Time:

Up to 3.5 Hours* *Based on continuous scrubbing run times, standard

Theoretical Coverage: 110,000 sqft/charge* *Coverage is based off of ISSA 2010 Cleaning Times

Practical Coverage: 52,000 sqft/charge* *Coverage is based off of ISSA 2010 Cleaning Times 4,831 sqm/charge*

Extra Large XL-Series

28 & 32 in Disk Scrub Path: 71 & 81 cm

26 & 30 in **Cylindrical Path:** 66 & 76 cm

24 & 28 in **Orbital Path:** 61 & 71 cm

Dimensions (L×W×H): $62 \times 33 \times 39.5 \text{ in}^*$ *Dimensions listed are for the largest width deck configuration and squeegees removed from the machine 157 x 84 x 100 cm²

25 Gal **Solution Tank:** 95 L

26 Gal Recovery Tank: 98 L

2 Gal **Demisting Chamber:**

Run Time:

Up to 4 Hours* *Based on continuous scrubbing run times standard

Theoretical Coverage: 128,000 sqft/charge* 11,892 sqm/charge* *Coverage is based off of ISSA 2010 Cleaning Times

Practical Coverage: 60,000 sqft/charge* *Coverage is based off of ISSA 2010 Cleaning Times 5,574 sqm/charge*

Specifications and features subject to change without notice.

TIMBERLINE-BROCHURE S/M/L/XL

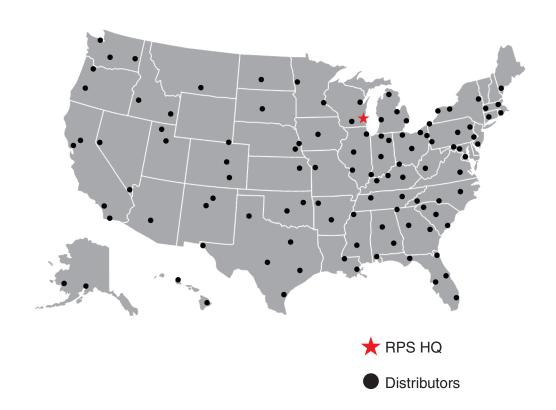
ABOUT TIMBERLINE



Timberline - Cleaning America Since 1986

RPS Corporation is a family owned business based in Racine, Wisconsin manufacturing some of the world's most reliable cleaning equipment. Over the last 30+ years in the industry, we have become known for providing some of the highest value in machines and local support with a constantly growing network of 425 distributors in over 42 countries.

The **Timberline** brand services the commercial industry, putting the sparkle back in schools, malls and grocery store floors. Whether in state-of-the-art facilities or antiquated buildings, these machines are made to scrub floors safely.



Real People On The Phones Here To Help



Same Day Shipping On Parts Orders



Join The Club And Start Cleaning Today!



CONNECT WITH TIMBERLINE

Phone: 262-833-4040 Toll Free: 877-401-0730 www.timberlineclean.com







Call For A Free Demo!

Manufactured By: RPS Corporation 1711 South Street Racine, Wisconsin, 53404 (USA)



Authorized Distributor











