- Stainless Steel Pump Box
- Heavy Duty Transit Latch
- Low Pressure Hydraulics
- Grease Free

							and the second value of th
AST-2500	with	0 <u>∩</u> "	v	50"	ctool	wodao	
A31-2300	VVILII	00	Ā	50	SLEEL	weuge	

AST-1500	AST-2000	AST-2500	AST-3000	AST-3500
1500	2000	2500	3000	3500
42" - 57"	42" - 57"	42" - 57"	42" - 57"	42" - 57"
S				
38" + 5" Rampe	ed			
45" + 6" Rampo	ed			
50" Wedge				
48" + 12" ARR				
AST-L-1800		AST-	L-2500	
1800		2500		
36" - 44"		36" -	44"	
S				
44" Wedge				
ANGE MODE	LS			
AST-PLUS-2	500	AST-	PLUS-3000	
2500		3000		
38" - 56"		38" -	56"	
S				
	1500 42" - 57" 38" + 5" Rampo 45" + 6" Rampo 50" Wedge 48" + 12" ARR AST-L-1800 1800 36" - 44" S 44" Wedge ANGE MODE AST-PLUS-2 2500 38" - 56"	1500 2000 42" - 57" 42" - 57" S 38" + 5" Ramped 45" + 6" Ramped 50" Wedge 48" + 12" ARR AST-L-1800 1800 36" - 44" S 44" Wedge ANGE MODELS AST-PLUS-2500 2500 38" - 56" S	1500  2000  2500    42" - 57"  42" - 57"  42" - 57"    S  38" + 5" Ramped  45" + 6" Ramped    45" + 6" Ramped  50" Wedge  48" + 12" ARR    AST-L-1800  AST-    1800  2500    36" - 44"  36" -    S  36" - 44"    44" Wedge  36" -    AST-PLUS-2500  AST-    2500  3000    38" - 56"  38" -	1500  2000  2500  3000    42" - 57"  42" - 57"  42" - 57"  42" - 57"    38" + 5" Ramped

Steel or Aluminum 80" x 50" Wedge

Cart stops available on any wedge platform

For mounting requirements, visit anthonyliftgates.com/mountingrequirements

YEAR WARRANTY

# **SM** TUCKUNDER™



Anthony SM (Side Mount) Series liftgates feature all the low-maintenance features of the AST Series, designed for mount on the side of a truck.

With its side-mounted position and compact size, SM is ideal for offloading smaller cargo directly to a curb. Available level ride cams help to stabilize top heavy cargo such as milk crates, making SM a great fit for dairy delivery.

# **RECOMMENDED APPLICATIONS**

**MEDIUM/HEAVY DUTY** 

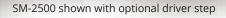


# THE LATEST MANUFACTURING TECHNOLOGY

With the latest manufacturing technology and an experienced midwestern workforce, every liftgate takes shape from raw material to finished product under one roof.

That means better quality control, quicker responses to customers, and a product that is simply built to a higher standard.





YEAR WARRANTY

# **KEY ADVANTAGES**

- Stainless Steel Pump Box
- Heavy Duty Transit Latch
- Low Pressure Hydraulics
- Grease Free

#### STANDARD MODELS

STANDARD MODELS			
MODEL	SM-1800	SM-2500	SM-3000
Capacity (lbs.)	1800	2500	3000
Bed Height (Min-Max)	42" - 57"	42" - 57"	42" - 57"

AVAILABLE PLATFORMS

Steel 48" x 34" + 7" Ramped

#### Steel 72" x 38" + 5" Ramped

For mounting requirements, visit anthonyliftgates.com/mountingrequirements





# **ATU-GLR** TUCKUNDER™



ATU-GLR (Anthony TuckUnder<sup>™</sup> with Gentle Level Ride<sup>™</sup>) is a rock-solid TuckUnder<sup>™</sup> designed to offer premium level ride in a more compact package than full size models like MTU-GLR.

A choice of wedge and ARR platforms provide plenty of room for a variety of cargo. Grease free operation eliminates the expense of routine lubrication. Plus, ATU-GLR's Gentle Level Ride<sup>™</sup> feature delivers versatility and increased stability for top-heavy loads.

# **RECOMMENDED APPLICATIONS**

#### **LIGHT/MEDIUM DUTY**



# **BUILT TO A HIGHER STANDARD** Quality is priority #1, so every Anthony gate is built to a higher standard.

High-strength steel construction, advanced anti-wear materials, waterproof switches, premium power packs, and industry-leading corrosion resistance put Anthony in a class all its own.



- Stainless Steel Pump Box •
- Heavy Duty Transit Latch Low Pressure Hydraulics •
- •
- Gentle Level Ride™ •
- Grease Free •



ATU-GLR-25 with 80" x 50" Steel Wedge

STANDARD MODELS					
MODEL	ATU-GLR-25	ATU-GLR-30			
Capacity (lbs.)	2500	3000			
Bed Height (Min-Max)	42" - 55"	42" - 55"			
AVAILABLE PLATFORMS					

Steel or Aluminum 80" x 50" Wedge


Steel or Aluminum 80" x 48" + 12" ARR

Cart stops available on any wedge platform

For mounting requirements, visit anthonyliftgates.com/mountingrequirements



# **DCT** TUCKUNDER™



The ALL NEW DCT (Dual Cylinder TuckUnder<sup>™</sup>) series is the ultimate combination of simplicity and utility for medium duty trucks. It is easy to install, a breeze to use, and incredibly simple to maintain.

DCT's mid-arm, dual-cylinder design makes for a strong, stable lift. Its straightforward, ramp-ride design and grease free operation keep moving parts and maintenance expenses to a minimum. And with a choice of large wedge platforms, DCT has plenty of working space to handle a variety of cargo.

## **RECOMMENDED APPLICATIONS**

#### **MEDIUM DUTY**



# **DCT MODELS**

#### DCT

Standard DCT models with a choice of large wedge platforms in two popular capacities.

#### **DCT-WR**

A walk ramp ready DCT, designed to allow access to a walk ramp without lowering the liftgate from the stowed position.

# **TESTED TOUGH**

Before it's allowed to wear the Anthony badge, every liftgate must endure a grueling endurance test. DCT was subjected to 100,000 cycles at maximum capacity without one drop of grease. The result? Zero failure and no visible signs of wear to critical pivot points.

That's just one example of how an Anthony liftgate is built to outlast the rest.



DCT-33 Endurance Test

- Stainless Steel Pump Box
- Heavy Duty Transit Latch
- Low Pressure Hydraulics
- Grease Free

DCT-25 with 86" x 60" aluminum platform

Ma



STANDARD MODELS				
MODEL	DCT-25	DCT-33		
Capacity (lbs.)	2500	3300		
BED HEIGHT (Min-Max)				
50" Platform	42" - 57"	42" - 57"		
60" Platform	47" - 57"	47" - 57"		

#### AVAILABLE PLATFORMS

Steel or Aluminum 86" x 50" Wedge

#### Aluminum 86" x 60" Wedge

WALK RAMP MODELS				
MODEL	DCT-WR-25	DCT-WR-33		
Capacity (lbs.)	2500	3300		
BED HEIGHT (Min-Max)				
50" Platform	46" - 57"	46" - 57"		
60" Platform	49" - 57"	49" - 57"		

AVAILABLE PLATFORMS

#### Steel or Aluminum 86" x 50" Wedge

#### Aluminum 86" x 60" Wedge

Cart stops available on any wedge platform For mounting requirements, visit anthonyliftgates.com/mountingrequirements

# MTU TUCKUNDER<sup>TM</sup>



MTU-GLR (Magnum TuckUnder<sup>™</sup> with Gentle Level Ride<sup>™</sup>) is the commercial-duty TuckUnder<sup>™</sup> for fleets that demand the best. Its highstrength T1 steel arms and twin-cylinder drive form a strong, stable lift. Grease free operation eliminates the expense of routine lubrication. Plus, MTU's Gentle Level Ride<sup>™</sup> delivers added versatility and increased stability for top-heavy loads.

MTU's ground contact rollers help protect the liftgate and the pavement from vehicle movement, and its standard power down operation means consistent cycle times in all weather conditions. Plus, with a string of available options engineered for the unique needs of class 8 users, MTU is at home on both straight trucks and trailers.

# **RECOMMENDED APPLICATIONS**

#### **MEDIUM/HEAVY DUTY**



# **MTU MODELS**

#### **MTU-GLR**

The core of the MTU line, with a large selection of capacities and platforms, wellsuited to a wide variety of medium and heavy duty trucks and trailers.

#### MTU-GLR-EX

Extended arms and a deeper floor extension allow the "EX" to stow tighter and reach around the thicker sills of refrigerated bodies and trailers.

#### MTU-GLR-WR

The walk ramp ready MTU includes provisions to allow full access to a walk ramp without the need to lower the liftgate from the stowed position.

# **GENTLE LEVEL RIDE**

Smooth, level up/down operation. Platform tilts gently at ground and re-levels before lifting cycle begins.



- Stainless Steel Pump Box
- Heavy Duty Transit Latch
- Standard Power Down
- Gentle Level Ride<sup>™</sup>
- Grease Free

MTU-GLR-3-A with optional galvanized finish

A Do

STANDARD MODELS					
MODEL	MTU-GLR-25	MTU-GLR-3	MTU-GLR-4	MTU-GLR-5	MTU-GLR-6
Capacity (lbs.)	2500	3000	4000	5000	6000
Bed Height (Min-Max)	47" - 57"	47" - 57"	47" - 57"	47" - 57"	47" - 57"

#### AVAILABLE PLATFORMS

Steel Main/Aluminum Flip or Aluminum 80" x 60" Wedge

WALK RAMP MODELS					
MODEL	MTU-GLR-WR-3	MTU-GLR-WR-4			
Capacity (lbs.)	3000	4000			
Bed Height (Min-Max)	49" - 57"	49" - 57"			
AVAILABLE PLATFORMS					
Aluminum 80" x 60" Wedge					
EXTENDED MODELS					
MODEL	MTU-GLR-EX-3	MTU-GLR-EX-4			
Capacity (lbs.)	3000	4000			
Bed Height (Min-Max)	47" - 57"	47" - 57"			

AVAILABLE PLATFORMS

Aluminum 80" x 60" Wedge

Cart stops available on any wedge platform. 84" wide platform available For mounting requirements, visit anthonyliftgates.com/mountingrequirements YEAR WARRANTY

# TUCKUNDER™ SERIES

# ETU TUCKUNDER<sup>™</sup>



The ETU (Express TuckUnder<sup>™</sup>) is the perfect solution for value-minded vehicles. It features the same unique grease free technology used in other Anthony models, and large wedge platforms with full spring assist for easy operation. Plus, with a set of bumper steps, mechanical latch, and factory-filled power unit housed in a rugged galvanized steel enclosure, the ETU is a fantastic value.

## **RECOMMENDED APPLICATIONS**

#### **LIGHT/MEDIUM DUTY**



# **ETU MODELS**

#### ETU-20-44

A 2,000 pound capacity TuckUnder<sup>™</sup> for smaller trucks and lower bed heights.

#### ETU-25-50

A 2,500 pound capacity TuckUnder<sup>™</sup> for larger trucks and higher bed heights.

# **PERSONAL CUSTOMER SUPPORT**

Need help?


From a fleet of one...to a fleet of thousands...at Anthony, every truck matters. No automated phone systems. Just prompt, expert help when you need it.



- •
- Grease Free Operation Large Platform Load Area Spring Assist Centralized Hydraulics •
- •

ETU-25-50


STANDARD MODELS					
MODEL	ETU-20-44	ETU-25-50			
Capacity (lbs.)	2000	2500			
Bed Height (Min-Max)	36" - 44"	38" - 56"			
Platforms	80" x 44" Wedge	80" x 50" Wedge			



For mounting requirements, visit anthonyliftgates.com/mountingrequirements

YEAR WARRANTY

# **AST** TUCKUNDER™



With its simple, rock-solid design, AST (Anthony Standard Tuck) has been the perfect choice for delivery in light and medium truck applications for over 30 years.

Every AST model is packed with quality features purpose-built to deliver years of low maintenance operation. Plus, with a huge selection of available platforms, capacities, and clever options, AST is equipped for the job.

### **RECOMMENDED APPLICATIONS**

#### **LIGHT/MEDIUM DUTY**



# **AST MODELS**

#### AST

Available in five capacities from 1500 to 3500 lbs. with a choice of platform styles.

#### AST-L

With a low-profile floor extension and compact wedge platform, AST-L is designed to fit low bed heights.

#### AST-PLUS

The most popular AST configurations with a lowprofile floor extension for added bed height range. Always in stock, AST-Plus is the quick-quote go-to.

# **GREASE FREE**

In 1993, we set out to develop a liftgate that didn't require grease to save a leasing partner time and money. The result was our unique grease free bushing technology.

Often imitated, never equalled, these advanced grease free bushings are part of what makes an Anthony more reliable with less maintenance.

