FSA20-EQU18.0, ITEM# 90 EXCAVATOR: Mini Hydraulic Excavator - 7,105 LB 303E SHERIFF'S CONTRACT WORKSHEET

- 586-7899 303E CR HEXMN CFG 1.2
- 449-0425303E CR MINI HYD EXCAVATOR
- 449-0430 CANOPY, TOPS
- 448-8288 CONTROL, PATTERN CHANGER
- 448-8290 DRAIN, STANDARD
- 449-0428 BLADE, STRAIGHT
- 449-0429 LINKAGE, BUCKET W/LIFTING EYE
- 416-6065 ENGINE, HIGH AMBIENT
- 308-2831 TRACK, 300MM(12"), RUBBER BELT
- 444-9934 ALARM, TRAVEL
- 540-4550 STICK, LONG, W/THUMB BRACKET
- 540-4556 HYDRAULICS, W/O 2ND AUX, LONG
- 574-1445 PRODUCT LINK, CELLULAR PL243
- 509-7000 INSTRUCTIONS, ANSI PL
- 296-1626 COUNTERWEIGHT, EXTRA
- 576-6980 HOOD, REAR, SOLID
- 449-0414 INSTRUCTIONS, ANSI
- 421-8926 SERIALIZED TECHNICAL MEDIA KIT

303E CR MINI HYDRAULIC EXCAVATOR SAGAMI, JAPAN

Standard Equipment:

POWERTRAIN

C1.3 <19kW mechanical engine Automatic two speed travel B5 fuel/ bio fuel compatible Mechanical throttle Load sensing hydraulic system

ELECTRICAL

12 volt electrical system 40 ampere alternator Beacon socket Boom work light Warning horn

OPERATOR ENVIRONMENT

100% pilot control ergonomic joysticks Cup holder Basic diagnostics monitor -Fuel level -Engine coolant temperature -Hour meter -Engine oil pressure -Air cleaner, alternator and glow plugs service interval Hydraulic neutral lockout system

OTHER STANDARD EQUIPMENT

1-way and 2-way (combined function)) Accumulator Auxiliary hydraulic lines Adjustable auxiliary relief Auxiliary line quick disconnects Caterpillar corporate "one key" system Compact radius design package Dozer blade with float function Heavy duty counterweight High ambient cooling package Hydraulic oil cooler Load sensing hydraulics Roll over protective structure (ROPS) (ISO 12117-2) Swing boom design Swivel guard Thumb ready stick Tip over protective structure (TOPS) (ISO 12117) Top guard - ISO 10262 (level 1)

Ship Weight Ibs LIST PRICE AT DEALER



Cat[®] 303E CR

MINI HYDRAULIC EXCAVATOR

FEATURES:

The Cat[®] 303E CR Mini Hydraulic Excavator delivers high performance, durability and versatility in a compact design to help you work in a variety of applications. The 303E CR features the following:

- Comfortable operator station includes an air suspension seat, 76 mm (3 in) retractable seat belt, and a monitor display including fuel gauges and general diagnostics.
- Key safety features come standard including ROPS, TOPS and Top Guard Level 1 certification, as well as a travel alarm and the Cat interlock system.
- With a width of 1550 mm (60 in) and weight of 3048 kg (6,721 lb), the 303E CR offers a robust compact radius design with excellent performance and stability.
- Compact Radius Design lets you work within confined areas. The radius of the upper body stays within the undercarriage so the operator can concentrate on the work being done without having to worry about the back of the machine.
- High dig forces, fast cycle times and 200 degree bucket rotation angle deliver the productivity that you demand.
- Standard features including dozer blade float and automatic two speed contribute to ease of machine operation and productivity.
- Cat dealers offer you unmatched customer support with excellent equipment management services, equipment maintenance and fast parts availability, resulting in optimized performance, reliability and profit.

Specifications

Engine

=		
Engine Model	Cat C1.3*	
Rated Net Power @ 2,400 rpm ISO 9249/EEC 80/1269	17.5 kW	23.5 hp
Gross Power ISO 14396	18.5 kW	24.8 hp
Bore	78 mm	3.1 in
Stroke	88 mm	3.5 in
Displacement	1.3 L	77 in ³

*Engine meets U.S. EPA Tier 4 Final/EU Stage V emission standards.

Weights*

Operating Weight with Canopy		
Standard Stick	3048 kg	6,721 lb
Long Stick	3090 kg	6,813 lb
Standard Stick, Optional Counterweight	3314 kg	7,307 lb
Long Stick, Optional Counterweight	3356 kg	7,400 lb
Operating Weight with Cab		
Standard Stick	3267 kg	7,204 lb
Long Stick	3309 kg	7,296 lb
Standard Stick, Optional Counterweight	3533 kg	7,790 lb
Long Stick, Optional Counterweight	3575 kg	7,883 lb

*Weight includes counterweight, rubber tracks, bucket, operator, full fuel and auxiliary lines.

Travel System

Travel Speed – High	4.5 km/h	2.8 mph
Travel Speed – Low	2.4 km/h	1.5 mph
Max Traction Force – High Speed	15.2 kN	3,417 lb
Max Traction Force – Low Speed	30.9 kN	6,947 lb
Ground Pressure with Canopy		
Standard Stick	30.4 kPa	4.4 psi
Long Stick	30.8 kPa	4.5 psi
Standard Stick, Optional Counterweight	33.0 kPa	4.8 psi
Long Stick, Optional Counterweight	33.5 kPa	4.9 psi
Ground Pressure with Cab		
Standard Stick	32.6 kPa	4.7 psi
Long Stick	33.0 kPa	4.8 psi
Standard Stick, Optional Counterweight	35.2 kPa	5.1 psi
Long Stick, Optional Counterweight	35.6 kPa	5.2 psi
Gradeability (Continuous Operation)	20 degrees	
Gradeability (< 10 minutes Operation)	30 degrees	



303E CR Mini Hydraulic Excavator

Service Refill Capacities		
Cooling System	4.7 L	1.2 gal
Engine Oil	5.7 L	1.5 gal
Fuel Tank	45 L	11.6 gal
Hydraulic Tank	47 L	12.4 gal
Hydraulic System	65 L	17.2 gal
Hydraulic System		
Load Sensing Hydraulics with Variable	Displacement Pis	ston Pump
Pump Flow at 2,400 rpm	88 L/min	23.1 gal/min
Operating Pressure – Equipment	245 bar	3,553 psi
Operating Pressure – Travel	245 bar	3,553 psi
Operating Pressure – Swing	181 bar	2,625 psi
Auxiliary Circuit – Primary (186 bar/2,697 psi)	60 L/min	15.9 gal/min
Auxiliary Circuit – Secondary		U
(174 bar/2,523 psi)	27 L/min	7.1 gal/min
Digging Force – Stick (Standard)	16.6 kN	3,732 lbf
Digging Force – Stick (Long)	14.8 kN	3,327 lbf
Digging Force – Bucket	28.4 kN	6,384 lbf
Operating Specifications		
Stick Length – Standard	1260 mm	50 in
Stick Length – Long	1560 mm	61 in
Machine Overhang	0 mm	0 in
Machine Overhang		
with Extra Counterweight	115 mm	5 in
Swing System		
Machine Swing Speed	9 rpm	
Boom Swing – Left*	80°	
Boom Swing – Right	50°	

*Automatic swing brake, spring applied, hydraulic release.

Width	1550 mm	60 in
Height	335 mm	13 in
Dig Depth	472 mm	19 in
Lift Height	402 mm	16 in

Undercarriage

Number of Carrier Rollers	1
Number of Track Rollers	4
Track Roller Type	Center Flange

Certification – Cab and Canopy

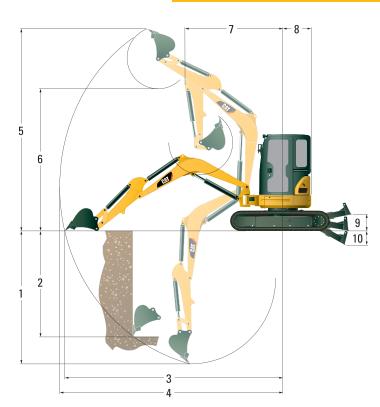
Roll Over Protective Structure (ROPS)	ISO 12117-2:2008
Tip Over Protective Structure (TOPS)	ISO 12117:1997
Top Guard	ISO 10262:1998 (Level I)

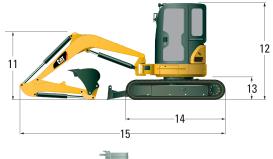
Lift Capacities at Ground Level*


Lift Point Radius		3000 mm (9'8")		4000 mm (13'1")	
		Front	Side	Front	Side
Blade Down	kg	1170	540	740	340
	(lb)	(2,580)	(1,191)	(1,632)	(750)
Blade Up	kg	650	490	410	300
	(lb)	(1,433)	(1,080)	(904)	(662)

*The above loads are in compliance with hydraulic excavator lift capacity rating standard ISO 10567:2007 and they do not exceed 87% of hydraulic lifting capacity or 75% of tipping capacity. The excavator bucket weight is not included on this chart. Lifting capacities are for machine with cab, optional counterweight and standard stick.









Dimensions (All dimensions are approximate.)

			Standard Stick		Long Stick	
		mm	in	mm	in	
1	Dig Depth	2750	108	2980	117	
2	Vertical Wall	1960	77	1750	69	
3	Maximum Reach at Ground Level	4810	189	4910	193	
4	Maximum Reach	4950	195	5040	198	
5	Maximum Dig Height	4530	178	4250	167	
6	Maximum Dump Clearance	3150	124	2970	117	
7	Boom In Reach	2110	83	2000	79	
8	Tail Swing	775	31	775	31	
	Tail Swing with Extra Counterweight	890	35	890	35	
9	Maximum Blade Height	402	16	400	16	
10	Maximum Blade Depth	472	19	470	19	
11	Boom Height in Shipping Position	1590	63	1600	63	
12	Overall Shipping Height	2500	98	2500	98	
13	Swing Bearing Height	565	22	565	22	
14	Overall Undercarriage Length	2080	82	2080	82	
15	Overall Shipping Length	4470	176	5030	198	
16	Boom Swing Right	825	32	825	32	
17	Boom Swing Left	610	24	610	24	
18	Track Belt/Shoe Width	300	12	300	12	
19	Overall Track Width	1550	60	1550	61	

STANDARD EQUIPMENT

- 1-way and 2-way (combined function) auxiliary hydraulic lines
- Adjustable armrests
- Alternator
- Automatic swing park brake
- Automatic two speed travel
- Auxiliary line quick disconnects
- Boom cylinder guard
- Cab mounted work light
- Canopy with Top Guard ISO 10262:1998 (Level 1), ROPS ISO 12117-2:2008 and TOPS ISO 12117:1997
- Coat hook
- Cup holder
- Control pattern changer
- Dozer blade with float function
- Foot travel pedals
- Gauges or indicators for fuel level engine coolant temperature, hour meter, engine oil pressure, air cleaner, alternator and glow plugs, service interval
- Horn
- Hydraulic oil cooler
- Lifting eye on bucket linkage (standard equipment for all regions except Europe)
- Lockable storage box
- Low maintenance linkage pin joints
- Maintenance free battery
- Product Link[™]
- Rubber track
- Retractable seatbelt
- Standard stick
- Suspension seat, vinyl covered
- "Thumb ready" sticks
- Travel alarm (optional in Europe)

OPTIONAL EQUIPMENT

- Beacon socket for canopy machines
- Boom mounted light
- Cab, Top Guard ISO 10262:1998 (Level 1), ROPS ISO 12117-2:2008 and TOPS ISO 12117:1997
- High back suspension seat, fabric covered
- Mechanical quick coupler
- Mirrors for cab and canopy
- Steel track

For more complete information on Cat products, dealer services, and industry solutions, visit us on the web at **www.cat.com**

© 2019 Caterpillar All rights reserved

Materials and specifications are subject to change without notice. Featured machines in photos may include additional equipment. See your Cat dealer for available options.

CAT, CATERPILLAR, LET'S DO THE WORK, their respective logos, "Caterpillar Yellow," the "Power Edge" and Cat "Modern Hex" trade dress as well as corporate and product identity used herein, are trademarks of Caterpillar and may not be used without permission.

AEHQ7318-03 (06-2019) Replaces AEHQ7318-02 (Americas North and South, EAME, ANZ)

